

SUMMARY OF ITEM FOR ACTION, INFORMATION OR DISCUSSION

<u>TOPIC</u>: Report: Intercollegiate Athletics

<u>COMMITTEE</u>: Education Policy and Student Life (Public Session)

DATE OF COMMITTEE MEETING: January 14, 2014

<u>SUMMARY</u>: The University System of Maryland Policy on Intercollegiate Athletics (V-2.10) requires reporting on several items for the Board of Regents. The Board of Regents' Workgroup on Intercollegiate Athletics reviews all of these materials, and now the Committee on Education Policy and Student Life will review certain aspects of the reports that fall within the purview Academic Affairs. Appendix A of the Policy requires (in total) the following:

- A. Statement for the Institutional President Responses to NCAA processes on the campus
- B. Admissions Data (Fall Cohort)
- C. Graduation Rates (Fall Cohort)
- D. Academic Progress Benchmarks for Current Academic Year
- E. Projected Academic Progress Rate Scores
- F. Fiscal Matters
- G. Equity in Athletics Disclosure Act (EADA) Report
- H. Annual Affirmations required by NCAA, including all exceptions

During today's public session, the Committee will review item G.

In addition to review by and presentation to the Intercollegiate Athletics Workgroup and the Committee on Education Policy and Student Life, reports from the Policy on Intercollegiate Athletics will be presented in public and executive sessions of the Finance Committee and the full Board of Regents as appropriate

ALTERNATIVE(S): This is an information item only.

FISCAL IMPACT: This is an information item only.

<u>CHANCELLOR'S RECOMMENDATION</u>: This is an information item only.

COMMITTEE RECOMMENDATION:	Information Only	DATE: January 14, 2014
BOARD ACTION:		DATE:
SUBMITTED BY: Joann Boughman	301-445-1992	jboughman@usmd.edu

V-2.10 – UNIVERSITY SYSTEM OF MARYLAND POLICY ON INTERCOLLEGIATE ATHLETICS

(Approved by the Board of Regents, April 25, 1991; amended June 19, 1991; amended December 7, 2001; approved September 28, 2012)

General

A well-managed and successful intercollegiate athletic program enhances the educational goals of a college or university regardless of the particular mix of teaching, research and service activities inherent in its approved mission. Athletic competition under the fundamental principles of fair play and amateurism can be of value to individual students, to members of the immediate collegiate community, and to the larger institutional constituency.

The institutions of the University System of Maryland subscribe to a philosophy of athletics that reflects a clear understanding of the role the athletics program is expected to play in furthering the broader institutional mission. Fundamental to the effective management of the intercollegiate athletic program is the commitment of the president of the institution to maintain regular oversight of the enterprise. All institutions within the System, whether they have intercollegiate athletic programs or not, are affected by public perceptions of the athletic programs or teams at particular System campuses and the attendant publicity the programs receive.

Each institution that has an intercollegiate athletics program must have in place procedures, internal and external, which provide careful and thorough scrutiny of the sports program and deliver required information to the president and, as appropriate, to the Chancellor and the Board of Regents.

Student-athletes are first and foremost students, and it is the expectation of the Board of Regents that their academic performance and progress will be comparable to that of non-athletes. Contracts for coaches and other athletic department staff will include objectives and minimum expectations for academic as well as athletic success.

Management of the athletics program, both along financial expectations as well as with respect to academic goals and expectations, are among those elements to be considered in the annual evaluations of presidential performance.

Reporting and accountability requirements

Institutions that participate in Division I (UMCP, Towson University, Coppin State University, UMES and UMBC) athletics are to comply with all reporting requirements detailed in Appendix A, as well as satisfying the reporting and communication expectations detailed in the Ongoing Reporting Obligations section below. All other institutions that have intercollegiate athletics programs are expected to satisfy all ongoing reporting obligations and provide the annual presidents' and athletic directors' affirmations detailed in Appendix A, Paragraph H; the Board of Regents may request that those institutions provide additional information on particular aspects of their intercollegiate athletics programs as follow-up.

In order to ensure that the Board of Regents is informed and knowledgeable about intercollegiate athletics and the role it plays at each of the institutions, each president whose institution fields competitive intercollegiate sports teams shall furnish to the Board of Regents, on an annual basis, reports that address academic issues, fiscal issues, and compliance issues within intercollegiate athletics, which include the information called for in Appendix A of this policy.

Academic Issues

The annual report on academic issues related to intercollegiate athletics will be presented to the appropriate Board of Regents committee in March and June of each year, as data are available, and will provide data on the preceding fiscal year and on the fall semester of the current year as outlined in Appendix A. In addition to institutional data, the report should include the prior year's NCAA Academic Program Rates (APR) and, if institutions had unsatisfactory scores, a report on corrective actions the institution has taken to prevent future problems.

Institutions should adopt minimum standards for academic progress and consequences for failure to meet those standards on a continuing basis that include suspension from participation in athletic activities.

Fiscal Issues

While each president is responsible for the operations of the intercollegiate athletic program on his/her campus, it is mandatory that there be transparency in fiscal reporting. The annual report on fiscal issues related to intercollegiate athletics will be presented to the appropriate Board of Regents committee in November of each year and will include the current year's budget as well as actual revenues and expenses from the prior fiscal year. The Board of Regents is to be kept informed of any long-term financial commitments that may affect the budget in future years. In addition to required annual reporting, institutions shall report to the Chancellor's Office and the Director of Internal Audit all developing or anticipated fiscal shortfalls that may result in financial deficits both short and long term as they become known.

To the extent allowable under NCAA regulations, institutions may agree to waive the difference between non-resident and resident tuition rates for student-athletes without charge or impact on the intercollegiate athletics program operating budget or the assessment of whether the program is operated on a self-supporting basis. Note that the NCAA recognizes such waivers as a charge to the ICA program, so that the revenue and expenditure reports for the NCAA will not be directly comparable to those required by this Board of Regents policy.

Intercollegiate athletics programs are to be managed on a self-supporting basis, meaning that all spending and expenses are to be paid for by revenues and resources generated by the intercollegiate athletic program within the institution. Any institution that seeks to use other self-support activity revenues or resources to support Intercollegiate Athletics must seek approval by the Board of Regents in advance of the beginning of the fiscal year. Intercollegiate athletics programs that end a fiscal year with an operating deficit after taking into account approved use of other self-support activity revenues or resources, or have an accumulated deficit, are to record and reflect these amounts as liabilities back to the self-support activity that funded

the deficit, and are to develop and adopt an operating plan to eliminate the accumulated deficit and return the program to a self-supporting operating basis.

Institutions seeking to 'forgive' deficits of intercollegiate athletics programs must be approved by the Board of Regents.

Compliance Issues

It is expected that institutions will immediately notify the Chancellor and the Director of Internal Audit of all NCAA major infractions, NCAA investigations, and conference (ACC, MEAC, etc.) investigations. In addition, it is understood that institutions are to submit to the NCAA in a timely manner all NCAA Reports and Agreed-Upon Procedure Reports as may be required as well as periodic conference review reports.

In particular the President should inform the Chancellor, who will inform the Board of Regents in a timely manner, regarding any events or situations which might spark unusual public interest in the athletic program, particular team(s), or individual student athlete(s) at that institution and should provide sufficient detail concerning these events or situations to permit the Chancellor and the Board of Regents to respond appropriately to inquiries.

Distribution and use of sensitive information

In order to ensure that the Board of Regents is fully informed but that the privacy of individuals is protected, reporting on the academic performance of student athletes and the terms, commitments and incentives reported for coaches' and athletic directors' contracts will be done in closed session as permitted in special circumstances outlined in Subtitle 5, section §10-508(a) of the Open Meetings Act.

Ongoing Reporting Obligations

- 1. Institutions are to immediately notify the Chancellor's Office and the Director of Internal Audit of all NCAA major infractions, NCAA investigations and conference investigations.
- 2. Institutions are to submit all required annual NCAA Reports, annual Agreed-Upon Procedure Reports and periodic conference (eg. ACC) review reports to the appropriate governing bodies.
- 3. Compliance with Board of Regents Policy VII-10.0 Policy on Board of Regents Review of Contracts for Highly-Compensated Personnel requires institutions to provide proposed employment contracts to the Office of the Attorney General prior to execution. The contracts for highly-compensated personnel in intercollegiate athletics programs are to be provided to the Chancellor concurrently with the Office of the Attorney General. The policy provides that 'Before a contract is executed, it must be submitted to the Office of the Attorney General for review and approval for legal form and sufficiency. The Office of the Attorney General may communicate any significant legal concerns with the draft contract to

the institution's president and the Chancellor. It should be understood that proposed contracts provided to the Office of the Attorney General and Chancellor are to include all relevant provisions and terms of the proposed contract including detailed notes concerning provisions remaining to be negotiated. The Chancellor will notify the Board of Regents of any contract provisions of an unusual or sensitive nature or those that conflict with expectations and values of the Board of Regents.

4. Institutions will report to the Chancellor's Office and the Director of Internal Audit all fiscal shortfalls that may result in financial deficits both short and long term as they become known.

APPENDIX A

OUTLINE FOR ANNUAL REPORTING TO THE BOARD OF REGENTS ON INTERCOLLEGIATE ATHLETICS

By May 1

A. Statement from the Institutional President. Please prepare a statement that responds to the following questions:

1. NCAA Classification.

2. What is the role of intercollegiate athletics at your institution?

3. How do you assess the success of your ICA program in fulfilling its role?

4. To whom does the director of intercollegiate athletics report?

5. What are your current expectations for the director of intercollegiate athletics and the coaching staff? How well are those expectations being fulfilled?

6. Who has voting authority at NCAA meetings? If the president is not present and does not vote in person, what safeguards exist to assure that the president's views are accurately represented?

7. Please describe any special concerns, issues or problems related to your institution's intercollegiate athletics program over the reporting period and include all issues reported to the audit committee. Please include special actions taken. Additions or deletions of particular sports, changes in conference or division, NCAA investigations, and NCAA infractions must be included in this section.

Also, please feel free to provide editorial comments on the data submitted in this report as you deem appropriate.

ACADEMIC PERFORMANCE INDICATORS

By May 1

B. Admissions (Fall Cohort) (*Please complete Table B.*)

Please provide the following information:

1. Admission guidelines for student athletes, both regular admits and "special admits."

2. Number of special admit athletes by sport and by gender.

3. High school GPA and SAT scores of admitted student athletes by sport and by gender, broken down by regular and special admits.

4. High school GPA and SAT scores of first-time full-time freshmen by gender, broken down by regular and special admits.

By May 1

C. Graduation Rates (Fall Cohorts) (*Please complete Tables C1, C2, and C3.*)

Please provide the following information for both regular and special admits.

Regular Admits

1. Number of regular-admit student athletes in each cohort, broken down by sport and gender.

2. Number who graduated after four, five and six years, broken down by sport and gender.

3. Number who left in good academic standing prior to graduation, broken down by sport and gender.

4. Four-, five- and six-year graduation rates for this entire cohort of first-time, full-time, regular admit freshmen, for comparison purposes.

Special Admits

5. Number of special-admit student athletes in each cohort, broken down by sport and gender.

6. Number who graduated after four, five and six years, broken down by sport and gender.

7. Number who left in good academic standing prior to graduation, broken down by sport and gender.

8. Four-, five- and six-year graduation rates for this entire cohort of first-time, full-time, special admit freshmen, for comparison purposes.

In addition to institutional reports outlined above that relate to all student-athletes (both scholarship and non-scholarship), please provide the most recent published NCAA GSR.

By March 1

- D. Academic Progress Benchmarks for Current Academic Year (All athletes on rosters on or before March 1)
 - 1. Average cumulative GPA by sport compared to average cumulative GPA for the student body as a whole.
 - 2. Number of athletes by sport with GPAs under 2.0.
 - 3. The average fall credit hours completed (end of term) and the average fall credit hours attempted (beginning of term) by sport compared to student body averages.
 - 4. Current number of athletes by sport with fewer than six and with fewer than 12 credit hours completed in the most recent fall term.
 - 5. Most recent published NCAA APR scores.

By June 1

E. Projected NCAA APR scores and potential impact for current year by sport. The projected APR score should be calculated with the known fall and spring eligibility of each rosters scholarship student-athletes for the current fiscal year.

FISCAL MATTERS

By November 1

F. Please provide the following information relating to intercollegiate athletics for the institution, and, where applicable, activity and balances for amounts held, collected, expended or owed by affiliated foundations.

- 1. What was the athletic fee at your institution for most recent two fiscal years?
- 2. What is the institution's policy and practice concerning the athletic fee? How is the fee set? To whom does it apply? Who is consulted in the setting of the fee? What benefits does the student get in return for paying the athletic fee?
- 3. What percentage of the mandatory fee total does the athletic fee represent for a fulltime undergraduate student?
- 4. What percentage of the intercollegiate athletics budget is funded by the student athletic fee?

- 5. Statement of Activity for the most recent fiscal year for the ICA program operations within the institution, activity associated with ICA accounts and resources held by affiliated foundations (detailed by foundation), and a total.
- 6. Balance sheet information as of the end of the most recent fiscal year for the ICA program, both for amounts reflected or obligated within the institution, as well as those reflected within affiliated foundations (detailed), and a total, consisting of:
 - Cash, investments, accounts receivable and other assets (not including fixed assets) of the ICA program,
 - External obligations and debt balances,
 - Amounts owed to the institution including terms, and
 - Other liabilities and commitments of the ICA program to others
 - Commitments for athletic directors and coaches contracts, detailed by sport, with the remaining term of guaranteed contract, buyout and 'no-cut' provisions, and nature and amount of incentive compensation arrangements these items are to be detailed on a separate and distinct report from the other fiscal information in such a fashion as to clearly present the detail, and aggregation, of commitments and claims for athletic director and coaches contracts.
- 7. Operating budget projections for the coming five fiscal years detailing expected revenues and funding sources and spending.
- 8. For the current fiscal year, a comparison of actual, year-to-date amounts realized or spent, as compared with the ICA program operating budget.
- 9. Capital 'Master Plan' for facilities and financed activities.

G. Submit to USM Office concurrent with transmittal to Department of Education the EADA report.

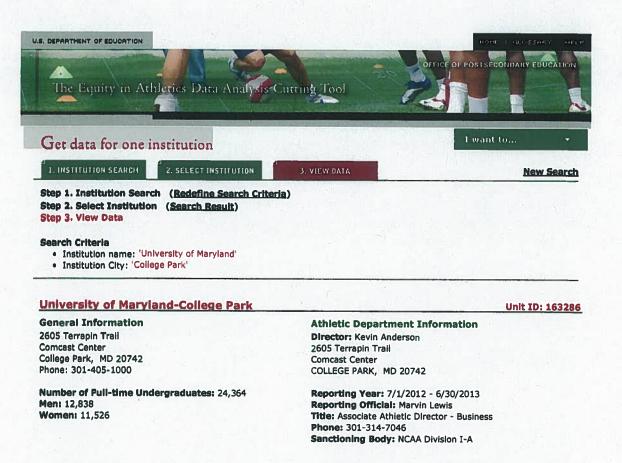
Please provide copies of tables submitted to comply with the reporting requirements of the Equity in Athletics Disclosure Act (EADA) provisions under the Higher Education Act.

By November 1

H. Annual affirmations required of presidents and athletic directors of all institutions with intercollegiate athletics programs, regardless of NCAA division. While Division II and Division III institutions are not required to submit detailed data in conjunction with the athletic report to the Board of Regents, the affirmations should be based upon data and other information comparable to that required of Division I institutions in this report outline. Any exceptions to the affirmations should be detailed and noted.

- 1. All instances of non-compliance with federal and NCAA laws, regulations or rules have been communicated to the Chancellor's Office and Director of Internal Audit as required in the Ongoing Reporting Obligations section of this policy.
- 2. The academic performance of the student-athletes participating in each individual sport is equal to or exceeds that of the student body for the institution at large.
- 3. All instances of athletic director, coaches or intercollegiate athletics impropriety have been communicated to the Director of Internal Audit.
- 4. There are no financial, contractual, or other commitments of intercollegiate athletics that could impact future fiscal results which have not been reflected in the operating budget projections.
- 5. The institution has a code of conduct for faculty, staff and students that applies to and has been communicated to employees and student-athletes in the intercollegiate athletics program; and the institution has reviewed its code of conduct and determined that it continues to be in place and use.

G. Equity in Athletics Disclosure Act (EADA) Reports



Participants

Coaching Staff and Salaries Revenues and Expenses

Supplemental Info

Athletics Participation

	Number of participants as of the day of the first scheduled contest				
Varsity Teams	Men's Teams	Women's Teams			
Baseball	37				
Basketbail	16	12			
All Track Combined		108			
Field Hockey	a summer in the subscription	26			
Football	110				
Golf	10	8			
Gymnastics		17			
Lacrosse	54	34			
Soccer	27	34			
Softball		22			
Tennis		9			
Track and Field, Outdoor	20				
Volleybail		18			
Wrestling	47				
Total Participants Men's and Women's Teams	321	288			
Unduplicated Count of Participants (Number of individuals who participated on at least one varsity team.)	321	236			
CAVEAT					

The following sports were discontinued in 2011-2012: Men's XC, Men's Indoor Track & Field, Men's Tennis, Men's Swimming/Diving, Water Polo, Women's Swimming/Diving, and Women's Acrobatics/Tumbling. Any revenues or expenses for the 2012-2013 year are reported in the "Not Allocated by Gender/Sports" fields.



Step 2. Select Institution (Search Result) Step 3. View Data

Search Criteria

- Institution name: 'University of Maryland'
- Institution City: 'College Park'

University of Maryland-College Park

General Information 2605 Terrapin Trail Comcast Center College Park, MD 20742 Phone: 301-405-1000

Participants

Number of Full-time Undergraduates: 24,364 Men: 12,838 Women: 11,526

Athletic Department Information Director: Kevin Anderson 2605 Terrapin Trail Comcast Center COLLEGE PARK, MD 20742

Reporting Year: 7/1/2012 - 6/30/2013 Reporting Officiai: Marvin Lewis Titie: Associate Athletic Director - Business Phone: 301-314-7046 Sanctioning Body: NCAA Division I-A

l

Coaching Staff and Salaries

Revenues and Expenses

Supplemental Info

Unit ID: 163286

Head Coaches - Men's Teams

S		Male Hea	d Coaches			Female He	ad Coaches		
Varsity Teams	Assigned to Team on a Fuli-Time Basis	Assigned to Team on a Part-Time Basis	Fuii-Time Institution Empioyee	Part-Time Institution Employee or Volunteer	Assigned to Team on a Full-Time Basis	Assigned to Team on a Part-Time Basis	Full-Time Institution Employee	Part-Time Institution Employee or Voiunteer	Total Head Coaches
Baseball	1		1						1
Basketball	1		1						1
Football	1	1.1	1						1
Golf		1	1						1
Lacrosse	1		1					*	1
Soccer	1		1						1
Track and Fleld, Outdoor		1	1						
Wrestling	1		1	10			1.1-1.1.1		1 () A 1
Coaching Position Totals	6	2	8	O	o	0	o	o	٤

Head Coaches for Track & Field and Golf served both men's and women's programs during the 2012-2013 year. Therefore, each is reported as assigned to a team on a part-time basis.

		Male Head Coaches Female Head Coaches					ad Coaches		
Varsity Teams	Assigned to Team on a Full-Time Basis	Assigned to Team on a Part-Time Basis	Fuli-Time Institution Empioyee	Part-Time Institution Employee or Volunteer	Assigned to Team on a Full-Time Basis	Assigned to Team on a Part-Time Basis	Fuli-Time Institution Empioyee	Part-Time Institution Employee or Voiunteer	Total Head Coaches
Basketball				ورقاق بديد	1	DOT Y TANK	1	20	1
All Track Combined		1	1						1
Field Hockey					1		1		1
Golf	12.1310	1	1					general de la des	1
Gymnastics	1		1	1. 1.		201-1			1
Lacrosse	- Trivelar				1		1		1
Soccer	1		1						1
Softball					1		1		1
Tennis			i se ar fini		1		1	A	1
Volleyball	1		1		7.11.51				1
Coaching Position Totals	3	2	5	0	5	0	5	o	10

Head Coaches - Women's Teams

Head Coaches for Track & Field and Golf served both men's and women's programs during the 2012-2013 year. Therefore, each is reported as assigned to a team on a part-time basis.

Head Coaches' Salaries

	Men's Teams	Women's Teams
Average Annual Institutional Salary per Head Coach	\$807,319	\$243,318
Number of Head Coaches Included in Average	8	10
Average Annual Institutional Salary per FTE	\$922,650	\$270,353
Number of FTEs Included in Average	7.00	9.00
CAVEAT		

Head Coaches for Track & Field and Golf served both men's and women's programs during the 2012-2013 year and count as .5 FTE for each.

Assistant Coaches - Men's Teams

10		Maie Assist	tant Coaches		and the second second	Female Assi			
Varsity Fuil-Ti	Assigned to Team on a Fuil-Time Basis	Assigned to Team on a Part-Time Basis	Fuii-Time Institution Employee	Part-Time Institution Employee or Volunteer	Assigned to Team on a Full-Time Basis	Assigned to Team on a Part-Time Basis	Fuii-Time Institution Employee	Part-Time Institution Employee or Voiunteer	Totai Assistant Coaches
Baseball	2	1	2	1		5			3
Basketball	3	3	3	3			-		6
Football	9	4	9	4					13
Golf	1		1						1
Lacrosse	2		2						2
Soccer	2		2				\$2.		2
Track and Field, Outdoor		3	2	1		1	1		4
Wrestling	2		2				i Secol		2
Coaching Position Totals	21	11	23	9	0	1	1	o	33

CAVEAT

Assistant Coaches for Track & Field and Golf served both men's and women's programs during the 2012-2013 year. Therefore, each is reported as assigned to a team on a part-time basis.

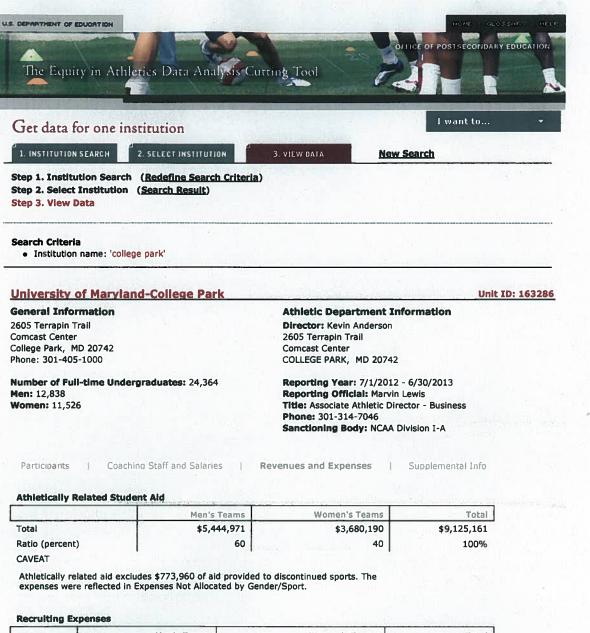
Assigned to Team on a uil-Time Basis	Assigned to Team on a		Part-Time Institution	Assigned	Assigned	ALL MARKEN A	Part-Time	
Dasia	Part-Time Basis	Full-Time Institution Employee	Employee or Volunteer	to Team on a Full-Time Basis	to Team on a Part-Time Basis	Fuil-Time Institution Employee	Institution Employee or Volunteer	Total Assistant Coaches
2		2		1		1		3
	3	2	1		1	1		4
1	1	1	1	1		1		3
				1		1		1
1		1		1		1		2
Tev .		e Diekingung		2	104 C 2	2		2
1	1	1	1	1	6 <u>8.</u> 11	1		3
				2	S 1-	2		2
1.	- 18 H = [1				S 1		1
1	, it is the	1		1	1	1	1	3
7	5	9	3	10	2	11	1	24
us As		5						

Assistant Coaches - Women's Teams

Assistant Coaches for Track & Field and Golf served both men's and women's programs during the 2012-2013 year. Therefore, each is reported as assigned to a team on a part-time basis.

Assistant Coaches' Salaries

	Men's Teams	Women's Teams
Average Annual Institutional Salary per Assistant Coach	\$196,950	\$83,371
Number of Assistant Coaches Included in Average	23	19
Average Annual Institutional Salary per FTE	\$205,902	\$90,517
Number of FTEs Included in Average	22.00	17.50
CAVEAT		



Operating (Game-Day) Expenses by Team

Junio Manuar	Park I	Men's Teams		N	Women's Teams		
Varsity Teams	Participants	Operating Expenses per Participant	By Team	Participants	Operating Expenses per Participant	By Team	Total Operating Expenses
Basketbail	16	\$80,334	\$1,285,346	12	\$52,414	\$628,972	\$1,914,318
Football	110	\$10,083	\$1,109,089	- N			\$1,109,089
Baseball	37	\$5,069	\$187,549		h 11		\$187,549
All Track Combined				108	\$1,692	\$182,715	\$182,715
Field Hockey				26	\$4,629	\$120,341	\$120,341
Golf	10	\$5,053	\$50,534	8	\$8,217	\$65,736	\$116,270
Gymnastics				17	\$7,528	\$127,970	\$127,970
Lacrosse	54	\$3,921	\$211,759	34	\$4,300	\$146,187	\$357,946
Soccer	27	\$6,650	\$179,561	34	\$4,013	\$136,456	\$316,017
Softball			and and	22	\$6,925	\$152,356	\$152,356

Tennis				9	\$6,261	\$56,347	\$56,347
Track and Field, Outdoor	20	\$2,143	\$42,866	*			\$42,866
Volleyball				18	\$6,428	\$115,705	\$115,705
Wrestling	47	\$2,738	\$128,680	-1 *e.u v.) _		1. Sec. 1. 1.	\$128,680
Total Operating Expenses Men's and Women's Teams	321		\$3,195,384	288		\$1,732, 7 85	\$4,928,169
CAVEAT	1 -						i a contra de la con

Operating expenses exclude \$19,736 of expenditures incurred by discontinued sports. The expenses are reported in "Expenses Not Allocated by Gender/Sport".

Total Expenses by Team

Varsity Teams	Men's Teams	Women's Teams	Total
Basketball	\$6,463,690	\$3,295,139	\$9,758,829
Football	\$11,172,381		\$11,172,381
Total Expenses of all Sports, Except Football and Basketball, Combined	\$5,029,885	\$6,694,337	\$11,724,222
Total Expenses Men's and Women's Teams	\$22,665,956	\$9,989,476	\$32,655,432
Not Allocated by Gender/Sport			\$25,105,978
Grand Total Expenses			\$57,761,410

CAVEAT

"Not Allocated by Gender/Sport" includes 868,102 of expenses attributable to discontinued sports.

Total Revenues by Team

Varsity Teams	Men's Teams	Women's Teams	Total
Basketbail	\$14,223,192	\$1,140,665	\$15,363,857
Football	\$16,480,601		\$16,480,601
Total Revenues of all Sports, Except Football and Basketball, Combined	\$2,441,848	\$2,874,837	\$5,316,685
Total Revenues Men's and Women's Teams	\$33,145,641	\$4,015,502	\$37,161,143
Not Allocated by Gender/Sport	a di santa		\$20,946,807
Grand Total for all Teams (includes by team and not allocated by gender/sport)			\$58,107,950
CAVEAT			5 (1) (1) (1) (1) (1) (1) (1) (1) (1) (1)

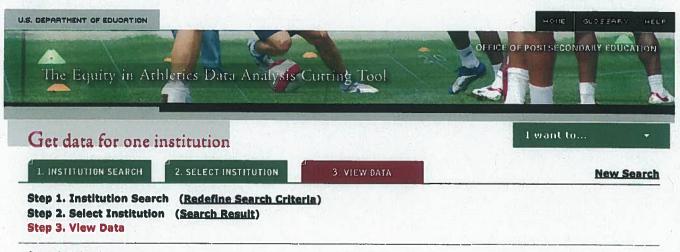
AVEAU

"Not Aliocated by Gender/Sport" includes \$14,640 of revenue attributable to discontinued sports.

Revenues and Expenses Summary

	Entrance of a state of a strategy in a state of the state	Mèn's Teams	Women's Teams	Total
1	Total of Head Coaches' Salaries	\$6,458,552	\$2,433,180	\$8,891,732
2	Total of Assistant Coaches' Salaries	\$4,529,850	\$1,584,049	\$6,113,899
3	Total Salaries (Lines 1+2)	\$10,988,402	\$4,017,229	\$15,005,631
4	Athletically Related Student Aid	\$5,444,971	\$3,680,190	\$9,125,161
5	Recruiting Expenses	\$519,451	\$258,227	\$777,678
6	Operating (Game-Day) Expenses	\$3,195,384	\$1,732,785	\$4,928,169
7	Summary of Subset Expenses (Lines 3+4+5+6)	\$20,148,208	\$9,688,431	\$29,836,639
8	Total Expenses for Teams	\$22,665,956	\$9,989,476	\$32,655,432
9	Total Expenses for Teams Minus Subset Expenses (Line 8 – Line 7)	\$2,517,748	\$301,045	\$2,818,793
10	Not Allocated Expenses			\$25,105,978
11	Grand Total Expenses (Lines 8+10)			\$57,761,410
12	Total Revenues for Teams	\$33,145,641	\$4,015,502	\$37,161,143
13	Not Allocated Revenues			\$20,946,807
14	Grand Total Revenues (Lines 12+13)	a na standar		\$58,107,950
15	Total Revenues for Teams minus Total Expenses for Teams (Line 12-Line 8)	\$10,479,685	-\$5,973,974	\$4,505,711
16	Grand Total Revenues Minus Grand Total Expenses (Line 14- Line 11)			\$346,540

http://ope.ed.gov/athletics/InstDetails.aspx?756e697469643d31363332383626796561723d32...13330333733613334333323034313464267264743d312f33312f323031342031303a30373a343320414d Page 2 of 3



Search Criteria

Institution name: 'Towson University'

Towson University

General Information 8000 York Rd Towson, MD 21252-0001 Phone: 410-704-2000

Number of Full-time Undergraduates: 15,770 Men: 6,027 Women: 9,743 Athletic Department Information Director: Tim Leonard 8000 YORK RD TOWSON, MD 21252

Reporting Year: 7/1/2012 - 6/30/2013 Reporting Officiai: Colleen Sorem Title: Senior Associate AD for Business Phone: 410-704-3287 Sanctioning Body: NCAA Division I-AA

I.

Participants |

Coaching Staff and Salaries

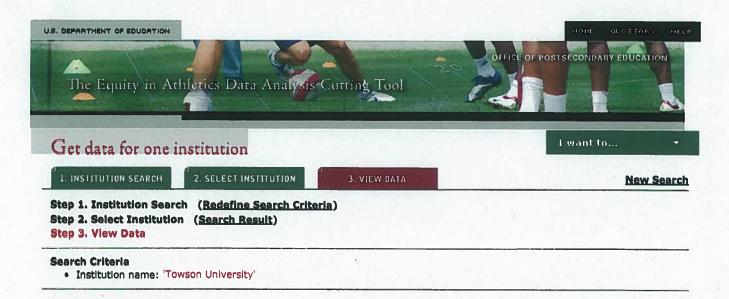
Revenues and Expenses

Supplemental Info

Unit ID: 164076

Athletics Participation

	Number of participants as of the day of the first scheduled contest				
Varsity Teams	Men's Teams	Women's Teams			
Baseball	35				
Basketball	16	14			
All Track Combined		122			
Field Hockey	a da la des a bas de	23			
Footbali	102				
Golf	10	10			
Gymnastics		15			
Lacrosse	44	34			
Soccer	27	31			
Softball		. 22			
Swimming and Diving	29	37			
Tennis		11			
Volleyball		16			
Total Participants Men's and Women's Teams	263	335			
Unduplicated Count of Participants (Number of individuals who participated on at least one varsity team.)	263	268			
CAVEAT					



Towson University

General Information 8000 York Rd Towson, MD 21252-0001 Phone: 410-704-2000

Number of Full-time Undergraduates: 15,770 Men: 6,027 Women: 9,743 Athletic Department Information Director: Tim Leonard 8000 YORK RD TOWSON, MD 21252 Unit ID: 164076

Reporting Year: 7/1/2012 - 6/30/2013 Reporting Official: Colleen Sorem Title: Senior Associate AD for Business Phone: 410-704-3287 Sanctioning Body: NCAA Division I-AA

Participants Coaching Staff	and Salaries	Revenues and Expenses		Supplemental Info
-------------------------------	--------------	-----------------------	--	-------------------

Head Coaches - Men's Teams

		Male Hea	d Coaches		Female Head Coaches				
Varsity Teams	Assigned to Team on a Full-Time Basis	Assigned to Team on a Part-Time Basis	Full-Time Institution Employee	Part-Time Institution Employee or Volunteer	Assigned to Team on a Full-Time Basis	Assigned to Team on a Part-Time Basis	Fuil-Time Institution Employee	Part-Time Institution Employee or Volunteer	Total Head Coaches
Basebali	1		1						1
Basketball	1	1912 - VI	1	i si i i ju			100 B 10	and the second second	1
Football	1		1					19 A.	1
Golf	1		1						1
Lacrosse	1		1				1.2		1
Soccer	1	THE R	1					1-2	1
Swimming and Diving		1	1						1
Coaching Position Totals	6	1	7	o	0	0	0	0	-

Head Coaches - Women's Teams

		Male Head Coaches Fema				Male Head Coaches Female Head Coaches				Female Head Coaches			
Varsity Teams	Assigned to Team on a	Assigned to Team on a	Full-Time Institution Employee	Part-Time Institution Employee	Assigned to Team on a	Assigned to Team on a	Full-Time Institution Employee	Part-Time Institution Employee	Total Head Coaches				

	Full-Time Basis	Part-Time Basis		or Volunteer	Full-Time Basis	Part-Time Basis		or Volunteer	
Basketball	1		1						1
All Track Combined	1		1						1
Field Hockey					1		1		1
Golf	lý – L				1	1 N 10 10 1	1	7	1
Gymnastics	1.1.4	1. S.			1	1-2012/01/27	1		1
Lacrosse			n i Trus		1		1		1
Soccer	1		1						1
Softball	A second	Set of a state			1	al de la composición de la composi Composición de la composición de la comp	1		1
Swimming and Diving		1	1						1
Tennis		1		1			2 - 1 - 1		1
Volleyball	1		1						1
Coaching Position Totals	4	2	5	1	5	o	5	o	11

Head Coaches' Salaries

Men's Teams	Women's Teams
\$156,355	\$58,813
7	11
\$168,382	\$63,116
6.50	10.25
	\$156,355 7 \$168,382

CAVEAT

We had three women's coaching staff changes throughout the year which led to less expenses on the women's side (Field Hockey, Volieyball and Women's Basketball).

	Male Assist	tant Coaches		E				
Assigned to Team on a Full-Time Basis	Assigned to Team on a Part-Time Basis	Full-Time Institution Employee	Part-Time Institution Employee or Volunteer	Assigned to Team on a Full-Time Basis	Assigned to Team on a Part-Time Basis	Full-Time Institution Employee	Part-Time Institution Employee or Volunteer	Totai Assistant Coaches
1	2	1	2			Viti		3
3		3	1 - v < 0.01					3
10		10	ije jijelë					10
	1		1				1990 N	1
2	1	2	1					3
1	1	1	1					2
	1		1		2	1	1	3
17	6	17	6	0	2	1	1	25
	to Team on a Full-Time Basis 1 3 10 2 1	Assigned to Team on a Full-Time Basis 1 2 3 10 1 1 2 1 1 1 1 1 1	Assigned to Team on a Full-Time BasisAssigned to Team on a Part-Time BasisFull-Time Institution Employee121333101010121212111111	Assigned to Team on a Full-Time BasisAssigned to Team on a Part-Time InstitutionPart-Time InstitutionFull-Time BasisPart-Time InstitutionPart-Time Institution12123331010101112121111111111111	Assigned to Team on a Full-Time BasisAssigned to Team on a Part-Time InstitutionPart-Time Institution EmployeeAssigned to Team on a Full-Time Institution EmployeeAssigned to Team on a Full-Time Basis121232123333101011111212111111111	Assigned to Team on a Full-Time BasisAssigned to Team Institution EmployeePart-Time Institution employeeAssigned to Team on a Full-Time BasisAssigned to Team on a Full-Time Basis1212133331010111112121111211121112	Assigned to Team on a Full-Time BasisAssigned to Team Institution EmployeePart-Time Institution or orAssigned to Team on a Full-Time BasisAssigned to Team on a Full-Time BasisFull-Time Institution EmployeeAssigned to Team on a Full-Time BasisFull-Time Institution Employee12121Part-Time BasisFull-Time Institution Employee12121Part-Time BasisFull-Time Institution Employee11101Institution BasisFull-Time Institution Employee101010Institution InstitutionInstitution BasisFull-Time Institution Employee11111Institution InstitutionInstitution Institution BasisFull-Time Institution Employee10111Institution InstitutionInstitution Institution Institution Institution Institution11111Institution InstitutionInstitution Institution Institution Institution Institution11111Institution InstitutionInstitution Institution Institution InstitutionInstitution Institution Institution Institution1111Institution Institution InstitutionInstitution Institution Institution Institution Institution1111Institution Institution InstitutionInstitution Institu	Assigned to Team on a Part-Time BasisAssigned to Team on a Part-Time InstitutionAssigned to Team on a Full-Time BasisAssigned to Team on a Full-Time BasisPart-Time Institution EmployeePart-Time Institution EmployeeAssigned to Team on a Full-Time BasisPart-Time InstitutionPart-Time Institution121212333101010111111212111111111111111

Assistant Coaches - Men's Teams

Assistant Coaches - Women's Teams

Sec		Male Assist	tant Coaches	50007502050	Female Assistant Coaches				
Varsity Teams	Assigned to Team on a	Assigned to Team on a	Full-Time Institution Employee	Part-Time Institution Employee	Assigned to Team on a	Assigned to Team on a	Full-Time Institution Employee	Part-Time Institution Employee	Total Assistant Coaches

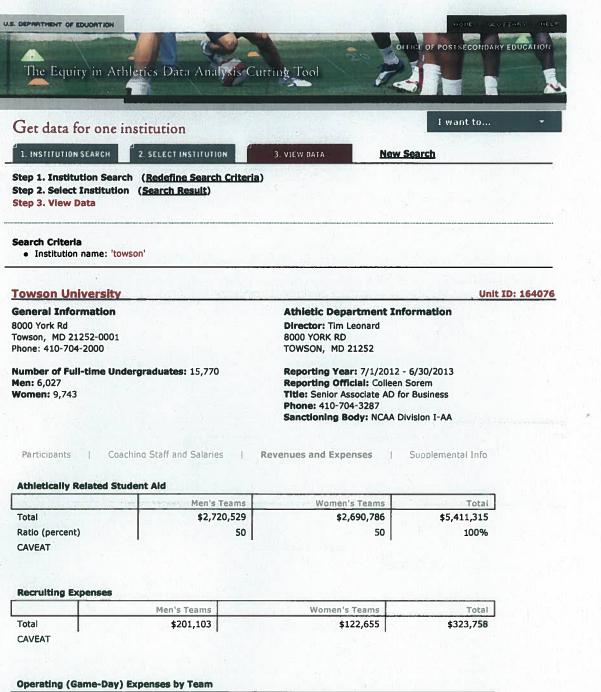
	Full-Time Basis	Part-Time Basis		or Volunteer	Fuli-Time Basis	Part-Time Basis		or Volunteer	
Basketball	1		1		2		2		3
All Track Combined	1	2	1	2					3
Fleid Hockey				190 m 19	1	1	1	1	2
Golf	1.4	s we fut the full				1		1	1
Gymnastics		1		1	1		1		2
Lacrosse	1	1	1	1	1	1. V 1.	1		3
Soccer	1	1	1	1		1	1 g II	1	3
Softbail		1	- 610	1	1	1	1	1	3
Swimming and Diving		1		1		2	1	1	3
Tennis	(1			i i s e l		1	1 a .	1	1
Volleybail	1	S. Salar	1		(e	1	100	1	2
Coaching Position Totais	5	7	5	7	6	8	7	7	26
CAVEAT			1.11	6 A A	· · · · · · ·				

Assistant Coaches' Salaries

	Men's Teams	Women's Teams
Average Annual Institutional Salary per Assistant Coach	\$52,982	\$36,905
Number of Assistant Coaches Included in Average	21	18
Average Annual Institutional Salary per FTE	\$60,966	\$49,207
Number of FTEs Included in Average	18.25	13.50

CAVEAT

We had three women's coaching staff changes throughout the year which led to less expenses on the women's side (Field Hockey, Volleyball and Women's Basketball).



unversione au	1 1 1 1 1 1 1 1 1 1 1 1 1 1 1 1 1 1 1	Men's Teams	104 A	W	omen's Teams		
Varsity Teams	Participants	Operating Expenses per Participant	By Team	Participants	Operating Expenses per Participant	By Team	Total Operating Expenses
Basketball	16	\$16,706	\$267,298	14	\$12,663	\$177,277	\$444,575
Football	102	\$6,029	\$615,006	10. The Sec.			\$615,006
Baseball	35	\$5,064	\$177,233	4	1 Million 20, 11		\$177,233
All Track Combined				122	\$633	\$77,214	\$77,214
Field Hockey				23	\$3,859	\$88,751	\$88,751
Golf	10	\$5,119	\$51,192	10	\$5,017	\$50,169	\$101,361
Gymnastics				15	\$4,467	\$67,008	\$67,008
Lacrosse	44	\$3,081	\$135,575	34	\$2,530	\$86,032	\$221,607
Soccer	27	\$3,232	\$87,271	31	\$3,026	\$93,799	\$181,070
Softball		and the second states		22	\$6,125	\$134,752	\$134,752
Swimming and Diving	29	\$1,937	\$56,173	37	\$2,335	\$86,394	\$142,567

```
http://ope.ed.gov/athletics/InstDetails.aspx7756e697469643d31363430373626796561723d32...1333233333613331323034313464267264743d312f33312f33312f33312f33312f33312f33312f33312f33312f33312f33312f33312f33312f33312f33312f33312f33312f33312f33312f33312f33312f33312f33312f33312f33312f33312f33312f33312f33312f33312f33312f33312f33312f33312f33312f33312f33312f33312f33312f33312f33312f33312f33312f33312f33312f33312f33312f33312f33312f33312f33312f33312f33312f33312f33312f33312f33312f33312f33312f33312f33312f33312f33312f33312f33312f33312f33312f33312f33312f33312f33312f33312f33312f33312f33312f33312f33312f33312f33312f33312f33312f33312f33312f33312f33312f33312f33312f33312f33312f33312f33312f33312f33312f33312f33312f33312f33312f33312f
                                                                                                                                                                                                                                                                                                                                                                                                                                                                                                                                                                                                                                                                                                                      Page 1 of 3
```

Tennis	1		11	\$3,651	\$40,162	\$40,162	
Volleybali	in the second second		16	\$6,021	\$96,342	\$96,342	
Total Operating Expenses Men's and Women's Teams	263	\$1,389,748	335		\$997,900	\$2,387,648	
CAVEAT			E		1.		

Total Expenses by Team

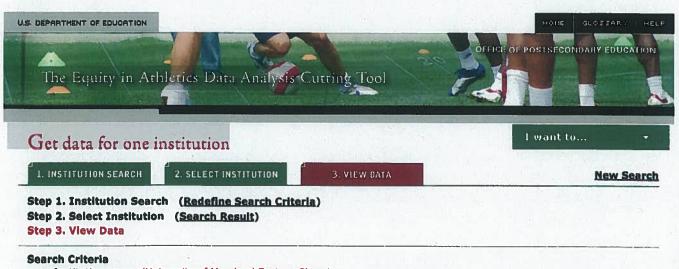
Varsity Teams	Men's Teams	Women's Teams	Total
Basketball	\$1,573,151	\$1,050,879	\$2,624,030
Football	\$3,563,136		\$3,563,136
Total Expenses of all Sports, Except Football and Basketball, Combined	\$2,116,529	\$4,436,150	\$6,552,679
Total Expenses Men's and Women's Teams	\$7,252,816	\$5,487,029	\$12,739,845
Not Aliocated by Gender/Sport			\$8,167,721
Grand Total Expenses			\$20,907,566
CAVEAT			

Total Revenues by Team

Varsity Teams	Men's Teams	Women's Teams	Total
Basketball	\$1,578,387	\$1,058,726	\$2,637,113
Football	\$3,566,430		\$3,566,430
Total Revenues of all Sports; Except Football and Basketball, Combined	\$2,289,691	\$4,465,715	\$6,755,406
Total Revenues Men's and Women's Teams	\$7,434,508	\$5,524,441	\$12,958,949
Not Allocated by Gender/Sport			\$8,146,414
Grand Total for all Teams (includes by team and not allocated by gender/sport)			\$21,105,363
CAVEAT	Stern for the		1.1

Revenues and Expenses Summary

		Men's Teams	Women's Teams	Total
1	Total of Head Coaches' Salaries	\$1,094,485	\$646,943	\$1,741,428
2	Total of Assistant Coaches' Salaries	\$1,112,622	\$664,290	\$1,776,912
3	Total Saiarles (Lines 1+2)	\$2,207,107	\$1,311,233	\$3,518,340
F.	Athletically Related Student Aid	\$2,720,529	\$2,690,786	\$5,411,315
5	Recruiting Expenses	\$201,103	\$122,655	\$323,758
5	Operating (Game-Day) Expenses	\$1,389,748	\$997,900	\$2,387,648
,	Summary of Subset Expenses (Lines 3+4+5+6)	\$6,518,487	\$5,122,574	\$11,641,061
	Total Expenses for Teams	\$7,252,816	\$5,487,029	\$12,739,845
	Total Expenses for Teams Minus Subset Expenses (Line 8 – Line 7)	\$734,329	\$36 4,455	\$1,098,784
0	Not Allocated Expenses			\$8,167,721
1	Grand Total Expenses (Lines 8+10)			\$20,907,566
2	Total Revenues for Teams	\$7,434,508	\$5,524,441	\$12,958,949
3	Not Allocated Revenues	1 - So 6		\$8,146,414
4	Grand Total Revenues (Lines 12+13)	the product of		\$21,105,363
5	Total Revenues for Teams minus Total Expenses for Teams (Line 12-Line 8)	\$181,692	\$37,412	\$219,104
.6	Grand Total Revenues Minus Grand Total Expenses (Line 14- Line 11)			\$197,797



• Institution name: 'University of Maryland Eastern Shore'

University of Maryland Eastern Shore

General Information J.T. Williams Hall Princess Anne, MD 21853-1299 Phone: 410-651-2200

Number of Full-time Undergraduates: 3,447 Men: 1,481 Women: 1,966 Athletic Department Information Director: Keith Davidson William P. Hytche Athletic Center PRINCESS ANNE, MD 21853 Unit ID: 163338

Reporting Year: 7/1/2012 - 6/30/2013 Reporting Official: Keith Davidson Title: Director of Athletics Phone: 410-651-7814 Sanctioning Body: NCAA Division I-AAA

Participants	1	Coaching Staff and Salaries	1	Revenues and Expenses		Supplemental Info
--------------	---	-----------------------------	---	-----------------------	--	-------------------

Athletics Participation

	Number of participants as of the day of the first scheduled contest				
Varsity Teams	Men's Teams	Women's Teams			
Basebali	32				
Basketbaii	12	17			
Bowling		9			
All Track Combined	83	72			
Golf	11				
Softbail		13			
Tennis	6	5			
Volleyball		14			
Total Participants Men's and Women's Teams	144	130			
Unduplicated Count of Participants (Number of individuals who participated on at least one varsity team.)	85	78			
CAVEAT					



Step 2. Select Institution (Search Result) Step 3. View Data

Search Criteria

Institution name: 'University of Maryland Eastern Shore'

University of Maryland Eastern Shore

General Information

J.T. Williams Hall Princess Anne, MD 21853-1299 Phone: 410-651-2200

Number of Full-time Undergraduates: 3,447 Meni 1,481 Womeni 1,966

Athletic Department Information

Director: Keith Davidson Wiliiam P. Hytche Athietic Center PRINCESS ANNE, MD 21853

Reporting Year: 7/1/2012 - 6/30/2013 Reporting Official: Keith Davidson Title: Director of Athletics Phone: 410-651-7814 Sanctioning Body: NCAA Division I-AAA

Participants | Coaching Staff and Salaries

Revenues and Expenses

Supplemental Info

Unit ID: 163338

Head Coaches - Men's Teams

	Male Hea	d Coaches						
Assigned to Team on a Fuil-Time Basis	Assigned to Team on a Part-Time Basis	Fuli-Time Institution Empioyee	Part-Time Institution Empioyee or Volunteer	Assigned to Team on a Full-Time Basis	Assigned to Team on a Part-Time Basis	Full-Time Institution Employee	Part-Time Institution Employee or Volunteer	Totai Head Coaches
1		1		1.1	e forgen e s			1
1	nige en tra	1						1
	1	1						1
	1	1						1
	1	di ne-	1	n teg (Sec. Sec.			1
2	3	4	1	0	0	0	0	5
	to Team on a Fuii-Time Basis 1 1	Assigned to Team on a Fuil-Time Basis 1 1 1 1 1 1 1 1 1 1 1 1	to Team on a Puli-Time Basisto Team on a Part-Time BasisFuli-Time Institution Employee111111111111111111111	Assigned to Team on a Fuli-Time BasisAssigned to Team on a Part-Time InstitutionPart-Time Institution EmployeePart-Time Institution Torvolunteer111111111111111111111111	Assigned to Team on a Puil-Time BasisAssigned to Team on a Part-Time Institution EmployeePart-Time Institution Employee VolunteerAssigned to Team on a Full-Time Basis111111111111111111111	Assigned to Team on a Fuli-Time BasisAssigned to Team Fuli-Time Institution EmployeePart-Time Institution employee VolunteerAssigned to Team on a Fuli-Time BasisAssigned to Team on a Fuli-Time Basis111111111111111111111	Assigned to Team on a Fuli-Time BasisAssigned to Team Institution EmployeePart-Time Institution employeeAssigned to Team on a Fuli-Time BasisAssigned to Team on a Fuli-Time BasisHard on a Fuli-Time BasisAssigned to Team on a Fuli-Time BasisAssigned to Team on a Fuli-Time BasisFuli-Time Institution Basis1111Institution Fuli-Time BasisFuli-Time BasisFuli-Time Basis1111Institution Fuli-Time BasisFuli-Time BasisFuli-Time Basis111Institution Fuli-Time BasisFuli-Time BasisFuli-Time Fuli-Time Basis111Institution Fuli-Time BasisFuli-Time Fuli-Time BasisFuli-Time Fuli-Time Basis111Institution Fuli-Time BasisFuli-Time Fuli-Time BasisFuli-Time Fuli-Time Basis111Institution Fuli-Time Ful	Assigned to Team on a Puil-Time BasisAssigned Fuil-Time Institution EmployeeAssigned to Team on a Fuil-Time BasisAssigned to Team on a Part-Time Fuil-Time BasisPart-Time Institution Employee or VolunteerAssigned to Team on a Fuil-Time BasisPart-Time Institution Employee111

1

Head Coaches - Women's Teams

	Male Head Coaches					Female Head Coaches				
Varsity Teams	Assigned to Team on a Fuil-Time Basis	Assigned to Team on a Part-Time Basis	Fuil-Time Institution Empioyee	Part-Time Institution Employee or Volunteer	Assigned to Team on a Full-Time Basis	Assigned to Team on a Part-Time Basis	Fuil-Time Institution Employee	Part-Time Institution Employee or Volunteer	Total Head Coaches	
Basketball	1		1	rat series in				No.	1	

Bowiing		10.5	101.7		1		1	10 ¹⁰ 10 - 8	1
All Track Combined	1		1					1.1.2	1
Softbali		1	1						1
Tennis		1	Paliticant	1			1.1		1
Voiieybali	1		1	18 N 19 1		111157	14 g 14		1
Coaching Position Totals	3	2	4	1	1	o	1	0	6

Head Coaches' Salaries

	Men's Teams	Women's Teams
Average Annuai Institutional Salary per Head Coach	\$39,002	\$41,942
Number of Head Coaches Included in Average	4	6
Average Annuai Institutional Salary per FTE	\$52,003	\$55,923
Number of FTEs Included in Average	3.00	4.50
CAVEAT		

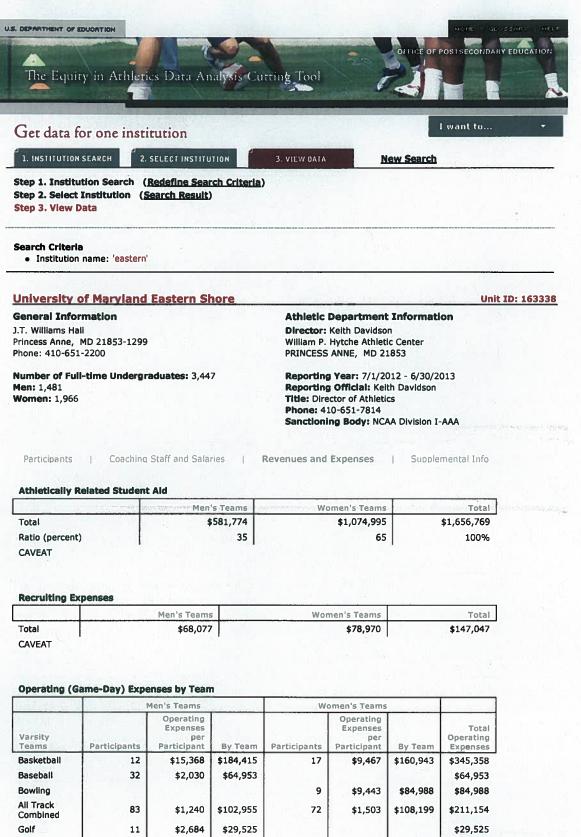
Assistant Coaches - Men's Teams

-		Male Assist	tant Coaches			Female Assistant Coaches			
Varsity Teams	Assigned to Team on a Fuli-Time Basis	Assigned to Team on a Part-Time Basis	Fuil-Time Institution Empioyee	Part-Time Institution Empioyee or Volunteer	Assigned to Team on a Fuli-Time Basis	Assigned to Team on a Part-Time Basis	Full-Time Institution Employee	Part-Time Institution Employee or Volunteer	Totai Assistant Coaches
Basebail		1		1					1
Basketball	3	1	3	1		1.00		- 1 ⁰ V - 1	4
Aii Track Combined		2	1	1	in -				2
Goif	_ lowe	°				100	1 Minter		0
Tennis			S. 1. T. 1	$\mu r = 0.06$	5 1 2 10		lun a eo p		0
Coaching Position Totals	3	4	4	3	0	0	0	0	7
CAVEAT									

Assistant Coaches - Women's Teams

		Maie Assist	tant Coaches			L L .			
Varsity Teams	Assigned to Team on a Fuli-Time Basis	Assigned to Team on a Part-Time Basis	Fuli-Time Institution Empioyee	Part-Time Institution Employee or Volunteer	Assigned to Team on a Fuli-Time Basis	Assigned to Team on a Part-Time Basis	Full-Time Institution Empioyee	Part-Time Institution Employee or Voiunteer	Totai Assistant Coaches
Basketball	1	1	1	1	1		1		
Bowling		1		1	1.1.1		2		1.11
II Track Combined		2	1	1	8.				
oftbali	X		×		n en fan i	14.			
ennis		15 2 1		1.5					
/oiieybaii	13 - 21	1	1	0.1				Tell By	
Coaching Position Totais	1	5	3	3	1	0	1	O	
	1	5	3	3	1	0	1	0	

\$25,618	¢21 027
++/++	\$31,037
7	7
\$42,194	\$51,120
4.25	4.25



	. Contraction 1	Men's Teams		W	NO-V		
Varsity Teams	Participants	Operating Expenses per Participant	By Team	Participants	Operating Expenses per Participant	By Team	Total Operating Expenses
Basketbail	12	\$15,368	\$184,415	17	\$9,467	\$160,943	\$345,358
Baseball	32	\$2,030	\$64,953			1.1	\$64,953
Bowling				9	\$9,443	\$84,988	\$84,988
All Track Combined	83	\$1,240	\$102,955	72	\$1,503	\$108,199	\$211,154
Golf	11	\$2,684	\$29,525	"양주 태 문)	enn 171		\$29,525
Softball	1.1			13	\$4,244	\$55,169	\$55,169
Tennis	6	\$465	\$2,789	5	\$491	\$2,457	\$5,246
Volleybaii				14	\$6,254	\$87,549	\$87,549
Totai Operating Expenses Men's and Women's Teams	144		\$384,637	130		\$499,305	\$88 3,942

http://ope.ed.gov/athletics/InstDetails.aspx?756e697469643d3136333333826796561723d32...133323334336133333338323034313464267264743d312f33312f323031342031303a32343a33820414d Page 1 of 2

17

CAVEAT

Total Expenses by Team

Varsity Teams	Men's Teams	Women's Teams	Total
Basketbail	\$829,266	\$794,171	\$1,623,437
Total Expenses of all Sports, Except Footbail and Basketball, Combined	\$915,343	\$1,353,326	\$2,268,669
Total Expenses Men's and Women's Teams	\$1,744,609	\$2,147,497	\$3,892,106
Not Allocated by Gender/Sport	and the second second		\$1,431,905
Grand Total Expenses			\$5,324,011
CAVEAT			

Total Revenues by Team

Varsity Teams	Men's Teams	Women's Teams	Total
Basketball	\$829,266	\$794,171	\$1,623,437
Total Revenues of all Sports, Except Football and Basketball, Combined	\$915,343	\$1,353,326	\$2,268,669
Total Revenues Men's and Women's Teams	\$1,744,609	\$2,147,497	\$3,892,106
Not Allocated by Gender/Sport	The second second		\$1,431,905
Grand Total for all Teams (includes by team and not allocated by gender/sport)			\$5,324,011
CAVEAT			38 11

Revenues and Expenses Summary

		Men's Teams	Women's Teams	Total
1	Total of Head Coaches' Salaries	\$156,008	\$251,652	\$407,660
2	Total of Assistant Coaches' Salaries	\$179,326	\$217,259	\$396,585
3	Total Salaries (Lines 1+2)	\$335,334	\$468,911	\$804,245
4	Athletically Related Student Aid	\$581,774	\$1,074,995	\$1,656,769
5	Recruiting Expenses	\$68,077	\$78,970	\$147,047
5	Operating (Game-Day) Expenses	\$384,637	\$499,305	\$883,942
,	Summary of Subset Expenses (Lines 3+4+5+6)	\$1,369,822	\$2,122,181	\$3,492,003
	Total Expenses for Teams	\$1,744,609	\$2,147,497	\$3,892,106
1	Total Expenses for Teams Minus Subset Expenses (Line 8 – Line 7)	\$374,787	\$25,316	\$400,103
0	Not Allocated Expenses			\$1,431,905
1	Grand Total Expenses (Lines 8+10)			\$5,324,011
2	Total Revenues for Teams	\$1,744,609	\$2,147,497	\$3,892,106
3	Not Allocated Revenues			\$1,431,905
4	Grand Totai Revenues (Lines 12+13)	10.27 Hittis		\$5,324,011
5	Total Revenues for Teams minus Total Expenses for Teams (Line 12-Line 8)	\$0	\$0	\$0
6	Grand Total Revenues Minus Grand Total Expenses (Line 14- Line 11)			\$0



Institution name: 'Coppin State University'

Coppin State University

General Information 2500 West North Avenue Baltimore, MD 21216-3698 Phone: 410-951-3000

Number of Full-time Undergraduates: 2,431 Men: 660 Women: 1,771 Athletic Department Information Director: Derrick K. Ramsey 2500 West North Avenue Baitimore, MD 21216-3698

Reporting Year: 7/1/2012 - 6/30/2013 Reporting Official: Alecia Shields-Gadson Title: Sr. Associate AD/ SWA Phone: 410-951-3737 Sanctioning Body: NCAA Division I-AAA

Participants

Coaching Staff and Salaries

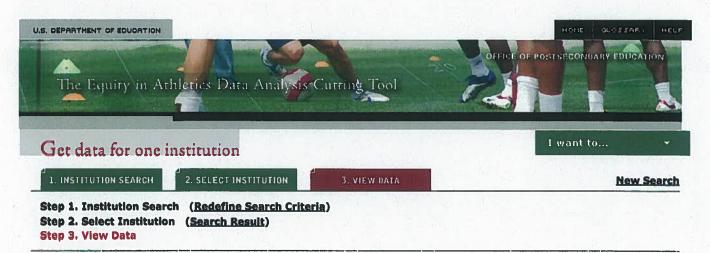
Revenues and Expenses

Supplemental Info

Unit ID: 162283

Athletics Participation

	Number of participants as of the day of the first scheduled contest				
Varsity Teams	Men's Teams	Women's Teams			
Baseball	33				
Basketbaii	14	13			
Bowling		6			
All Track Combined	50	55			
Softball		15			
Tennis	10	6			
Volleybali		12			
Total Participants Men's and Women's Teams	107	107			
Unduplicated Count of Participants (Number of individuals who participated on at least one varsity team.)	76	75			
CAVEAT					



Search Criteria

Institution name: 'Coppln State University'

Coppin State University

Unit ID: 162283

General Information 2500 West North Avenue Baltimore, MD 21216-3698 Phone: 410-951-3000

Number of Full-time Undergraduates: 2,431 Men: 660 Women: 1,771 Athletic Department Information Director: Derrick K. Ramsey 2500 West North Avenue Baltimore, MD 21216-3698

Reporting Year: 7/1/2012 - 6/30/2013 Reporting Official: Alecia Shields-Gadson Title: Sr. Associate AD/ SWA Phone: 410-951-3737 Sanctioning Body: NCAA Division I-AAA

Participants | Coaching Staff and Salaries

Revenues and Expenses

Supplemental Info

Head Coaches - Men's Teams

		Male Hea	d Coaches						
Varsity Teams	Assigned to Team on a Fuil-Time Basis	Assigned to Team on a Part-Time Basis	Fuli-Time Institution Employee	Part-Time Institution Employee or Volunteer	Assigned to Team on a Fuli-Time Basis	Assigned to Team on a Part-Time Basis	Full-Time Institution Employee	Part-Time Institution Employee or Volunteer	Totai Head Coaches
Basebaii	1		1						1
Basketbali	1	10.00	1						1
All Track Combined	1		1		o		0		1
Tennis		1	nex phil	1				6 ⁰ XI	1
Coaching Position Totals	3	-1	3	1	0	0	0	0	4

Head Coaches - Women's Teams

		Male Hea	d Coaches			Female He	ead Coaches		127-011
Varsity Teams	Assigned to Team on a Fuli-Time Basis	Assigned to Team on a Part-Time Basis	Fuii-Time Institution Empioyee	Part-Time Institution Employee or Volunteer	Assigned to Team on a Fuli-Time Basis	Assigned to Team on a Part-Time Basis	Full-Time Institution Employee	Part-Time Institution Employee or Volunteer	Total Head Coaches
Basketball	1		1						1
Bowling		1	19.10M SY	1					1

All Track Combined		-1.5					1		1		1
Softbali	8		1			1					1
Tennis			1			1		•			1
Volleybaii	nt -					1.00	1		1		1
Coaching Position Totais	S	1	3		1	3	2	o	2	0	6
CAVEAT				- 31 C		1,000	111	1 . S. S.	s i di s		

Head Coaches' Salaries

	Men's Teams	Women's Teams
Average Annual Institutional Salary per Head Coach	\$68,787	\$53,204
Number of Head Coaches Included in Average	4	6
Average Annual Institutional Salary per FTE	\$78,614	\$58,041
Number of FTEs Included in Average	3.50	5.50
CAVEAT	The second states	

Assistant Coaches - Men's Teams

	Bull I WI	Male Assist	tant Coaches						
Varsity Teams	Assigned to Team on a Full-Time Basis	Assigned to Team on a Part-Time Basis	Fuii-Time Institution Empioyee	Part-Time Institution Employee or Volunteer	Assigned to Team on a Fuli-Time Basis	Assigned to Team on a Part-Time Basis	Fuil-Time Institution Employee	Part-Time Institution Empioyee or Voiunteer	Total Assistant Coaches
Basebaii		1		1			C. I. S. Martin		1
Basketball	3		3		$= n \times 1$				3
All Track Combined									0
Tennis		2	и	2	with a set				2
Coaching Position Totais	3	3	3	3	o	O	o	0	6
CAVEAT	1		1 N L 😤 📊			•		1. 1	

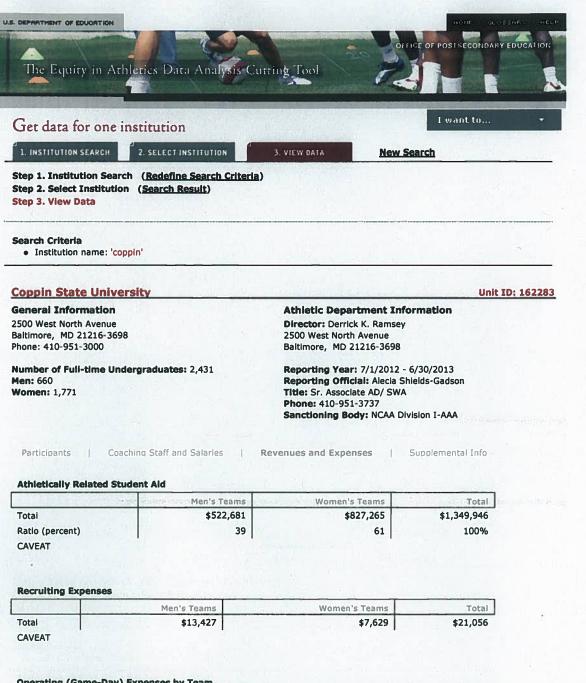
Assistant Coaches - Women's Teams

		Maie Assis	tant Coaches		in a second second	Female Assi	stant Coaches		Le constitues
Varsity Teams	Assigned to Team on a Full-Time Basis	Assigned to Team on a Part-Time Basis	Fuli-Time Institution Empioyee	Part-Time Institution Employee or Volunteer	Assigned to Team on a Full-Time Basis	Assigned to Team on a Part-Time Basis	Fuii-Time Institution Employee	Part-Time Institution Employee or Volunteer	Total Assistant Coaches
Basketball	1	100 B 100 00 00	1		1		1		2
Bowling							~		0
All Track Combined		2		2		1		1	3
Softball						- 1		1	1
Tennis	1.		Sg			1			0
Volleyball						1		1	1
Coaching Position Totals	1	2	1	2	1	3	1	3	7
CAVEAT					14 	50			

Assistant Coaches' Salaries

	Men's Teams	Women's Teams
Average Annual Institutional Salary per Assistant Coach	\$30,554	\$24,446
Number of Assistant Coaches Included in Average	6	7
Average Annual Institutional Salary per FTE	\$40,739	\$42,781
Number of FTEs Included in Average	4.50	4.00
CAVEAT		





Operating (Game-Day) Expenses by Team

in a contract to a	Men's Teams Women's Teams				Women's Teams			
Participants	Operating Expenses per Participant	By Team	Participants	Operating Expenses per Participant	By Team	Total Operating Expenses		
14	\$12,394	\$173,511	13	\$7,945	\$103,290	\$276,801		
33	\$1,884	\$62,160	- Males			\$62,160		
			6	\$1,863	\$11,178	\$11,178		
50	\$930	\$46,518	55	\$815	\$44,827	\$91,345		
			15	\$1,607	\$24,109	\$24,109		
10	\$554	\$5,542	6	\$1,108	\$6,645	\$12,187		
			12	\$1,558	\$18,693	\$18,693		
107		\$287 ,731	107		\$208,742	\$496,473		
	Participants 14 33 50 10	Participants Participant Participants Participant 14 \$12,394 33 \$1,884 50 \$930 10 \$554	Operating Expenses per Participants Operating Expenses per Participant By Team 14 \$12,394 \$173,511 33 \$1,884 \$62,160 50 \$930 \$46,518 10 \$554 \$5,542	Operating Expenses per Participants By Team Participants 14 \$12,394 \$173,511 13 33 \$1,884 \$62,160 6 50 \$930 \$46,518 55 10 \$554 \$5,542 6 12 12 12 13	Operating Expenses per Participants Operating Expenses per Participant Operating Expenses per Participant 14 \$12,394 \$173,511 13 \$7,945 33 \$1,884 \$62,160 6 \$1,863 50 \$930 \$46,518 55 \$815 10 \$554 \$5,542 6 \$1,108 12 \$1,558	Operating Expenses per Participants Operating Expenses per Participants Operating Expenses per Participant By Team 14 \$12,394 \$173,511 13 \$7,945 \$103,290 33 \$1,884 \$62,160 6 \$1,863 \$11,178 50 \$930 \$46,518 55 \$815 \$44,827 10 \$554 \$5,542 6 \$1,108 \$6,645 12 \$1,558 \$18,693 \$18,693 \$18,693		

http://ope.ed.gov/athletics/instDetails.aspx7756e697469643d31363232383326796561723d32...133323335336133333334323034313464267264743d312f33312f323031342031303a32353a333420414d Page 1 of 2

Total Expenses by Team

Varsity Teams	Men's Teams	Women's Teams	Total
Basketball	\$815,621	\$614,555	\$1,430,176
Total Expenses of all Sports, Except Football and Basketball, Combined	\$556,624	\$941,057	\$1,497,681
Total Expenses Men's and Women's Teams	\$1,372,245	\$1,555,612	\$2,927,857
Not Allocated by Gender/Sport			\$750,237
Grand Total Expenses	a nha sa		\$3,678,094
CAVEAT	1928 I.E. 194		

Total Revenues by Team

Varsity Teams	Men's Teams	Women's Teams	Total
Basketball	\$815,621	\$614,555	\$1,430,176
Total Revenues of all Sports, Except Football and Basketbali, Combined	\$556,624	\$941,057	\$1,497,681
Total Revenues Men's and Women's Teams	\$1,372,245	\$1,555,612	\$2,927,857
Not Allocated by Gender/Sport			\$750,237
Grand Total for all Teams (includes by team and not allocated by gender/sport)			\$3,678,094
CAVEAT			

Revenues and Expenses Summary

		Men's Teams	Women's Teams	Total
1	Total of Head Coaches' Salaries	\$275,148	\$319,224	\$594,372
2	Total of Assistant Coaches' Salaries	\$183,324	\$171,122	\$354,446
3	Total Salaries (Lines 1+2)	\$458,472	\$490,346	\$948,818
4	Athletically Related Student Aid	\$522,681	\$827,265	\$1,349,946
5	Recruiting Expenses	\$13,427	\$7,629	\$21,056
6	Operating (Game-Day) Expenses	\$287,731	\$208,742	\$496,473
7	Summary of Subset Expenses (Lines 3+4+5+6)	\$1,282,311	\$1,533,982	\$2,816,293
8	Total Expenses for Teams	\$1,372,245	\$1,555,612	\$2,927,857
9	Total Expenses for Teams Minus Subset Expenses (Line 8 – Line 7)	\$89,934	\$21,630	\$111,564
10	Not Allocated Expenses			\$750,237
11	Grand Total Expenses (Lines 8+10)			\$3,678,094
12	Total Revenues for Teams	\$1,372,245	\$1,555,612	\$2,927,857
13	Not Allocated Revenues			\$750,237
14	Grand Total Revenues (Lines 12+13)			\$3,678,094
15	Total Revenues for Teams minus Total Expenses for Teams (Line 12-Line 8)	\$0	\$0	\$0
16	Grand Total Revenues Minus Grand Total Expenses (Line 14- Line 11)			\$0



	Number of participants as of the day of the first scheduled contest					
Varsity Teams	Men's Teams	Women's Teams				
Baseball	33					
Basketball	14	11				
All Track Combined	102	86				
Lacrosse	42	26				
Soccer	25	22				
Softball		17				
Swimming and Diving	31	26				
Tennis	11	7				
Volleyball		15				
Totai Participants Men's and Women's Teams	258	210				
Unduplicated Count of Participants (Number of Individuals who participated on at least one varsity team.)	205	168				
CAVEAT						



• Institution name: 'UMBC'

University of Maryland-Baltimore County

Unit ID: 163268

General Information 1000 Hilltop Circle Baltimore, MD 21250 Phone: 410-455-1000

Number of Full-time Undergraduates: 9,357 Men: 5,147 Women: 4,210

Athletic Department Information Director: Dr. Timothy Hali 1000 HILLTOP CIRCLE Retriever Activities Center BALTIMORE, MD 21250-0001

Reporting Year: 7/1/2012 - 6/30/2013 Reporting Officiai: Michael Morgan Titie: Assistant Athletic Director Business & Finance Phone: 410-455-3164 Sanctioning Body: NCAA Division I-AAA

1

Participants | Coaching Staff and Salaries

Revenues and Expenses

Supplemental Info

Head Coaches - Men's Teams

	Male Head Coaches Female Head Coaches				Female Head Coaches			
Assigned to Team on a Full-Time Basis	Assigned to Team on a Part-Time Basis	Full-Time Institution Empioyee	Part-Time Institution Employee or Volunteer	Assigned to Team on a Fuil-Time Basis	Assigned to Team on a Part-Time Basis	Full-Time Institution Employee	Part-Time Institution Employee or Volunteer	Total Head Coaches
1		1						1
1	a sur ta da	1				1		1
7	1	1						1
1		1					al control of	1
1		1	And And				20 20	1
	1	1				de Xana		1
	1	1					s. son ox	1
4	3	7	0	0	o	0	o	7
the state when we are not and the state of t	to Team on a Full-Time Basis 1 1 1	Assigned to Team on a Full-Time Basis 1 1 1 1 1 1 1 1 1 1 1 1 1 1 1	Assigned to Team on a Full-Time BasisAssigned to Team on a Part-Time BasisFull-Time Institution Employee111111111111111111111111111111111111111	Assigned to Team on a Full-Time BasisAssigned to Team on a Part-Time InstitutionPart-Time Institution Employee11111111111111111111111111111111111	Assigned to Team on a Full-Time BasisAssigned to Team on a Part-Time InstitutionAssigned to Team Employee1Part-Time InstitutionAssigned to Team Employee11I111111111111111111111111111111	Assigned to Team on a Full-Time BasisAssigned to Team Institution EmployeePart-Time Institution employeeAssigned to Team on a Full-Time BasisAssigned to Team on a Full-Time BasisAssigned to Team on a Full-Time Basis111	Assigned to Team On a Full-Time BasisAssigned Full-Time Institution 	Assigned to Team On a Full-Time BasisAssigned Full-Time Institution EmployeeAssigned to Team on a Full-Time BasisAssigned to Team on a Full-Time BasisPart-Time Institution Employee or VolunteerAssigned to Team on a Full-Time BasisPart-Time Institution Employee or VolunteerAssigned to Team on a Part-Time BasisPart-Time Institution EmployeePart-Time Institution EmployeePart-Time InstitutionPa

Head Coaches - Women's Teams

Ma	le Head Coache	S	Fema	le Head Coaches	
	9			VISSION CONTRACTOR	
		1 1			4

Varsity Teams	Assigned to Team on a Full-Time Basis	Assigned to Team on a Part-Time Basis	Full-Time Institution Employee	Part-Time Institution Employee or Volunteer	Assigned to Team on a Full-Time Basis	Assigned to Team on a Part-Time Basis	Full-Time Institution Employee	Part-Time Institution Employee or Volunteer	Total Head Coaches
Basketball	1		1						1
All Track Combined		1		1					1
Lacrosse					56/10/0	1		1	1
Soccer		80.			1	shught ^e l	1		1
Softball	1		1						1
Swimming and Diving		1		1					1
Tennis	control - 1	1	1.5.8	1				nt≦ya sedi	1
Volleyball	1.11	1		1		김 국민 문			1
Coaching Position Totals	2	4	2	4	1	1	1	1	8

Head Coaches' Salaries

	Men's Teams	Women's Teams
Average Annual Institutional Salary per Head Coach	\$69,713	\$55,344
Number of Head Coaches Included In Average	7	8
Average Annual Institutional Salary per FTE	\$88,726	\$68,116
Number of FTEs Included In Average	5.50	6.50
CAVEAT		

Assistant Coaches - Men's Teams

1	Male Assist	tant Coaches	1		Female Assistant Coaches				
Assigned to Team on a Full-Time Basis	Assigned to Team on a Part-Time Basis	Full-Time Institution Employee	Part-Time Institution Employee or Volunteer	Assigned to Team on a Fuil-Time Basis	Assigned to Team on a Part-Time Basis	Full-Time Institution Employee	Part-Time Institution Employee or Volunteer	Total Assistant Coaches	
1	2	1	2		Sec. 1		1000 07 23	3	
2		2			1			2	
2	6	1	5		1		1	7	
2	1	2	1					3	
1	2	1	2					3	
	3	1	2		2		2	5	
	1		1	1				1	
6	15	8	13	o	3	0	3	24	
	to Team on a Full-Time Basis 1 2 2 1	Assigned to Team on a Full-Time BasisAssigned to Team Part-Time Basis122621123311	to Team on a Pull-Time Basisto Team on a Part-Time BasisFull-Time Institution Employee1212121212121212121213111	Assigned to Team on a Full-Time BasisAssigned to Team on a Part-Time InstitutionPart-Time Institution Employee or Volunteer1212222221212121121212122121121231211111	Assigned to Team on a Full-Time BasisAssigned to Team on a Part-Time Institution EmployeePart-Time Institution EmployeeAssigned to Team on a Full-Time Institution EmployeeAssigned to Team on a Full-Time Employee121222226152121121231211111	Assigned to Team on a Full-Time BasisAssigned to Team Institution EmployeePart-Time Institution employeeAssigned to Team on a Full-Time BasisAssigned to Team on a Full-Time Basis121222122131212131212213111111111111111111111	Assigned to Team on a Full-Time BasisAssigned to Team on a Part-Time Institution EmployeeAssigned to Team on a Full-Time BasisAssigned to Team on a Part-Time BasisFull-Time Full-Time Employee1212Part-Time Full-Time BasisFull-Time Part-Time BasisFull-Time Part-Time Basis1212Part-Time Full-Time BasisFull-Time Part-Time BasisFull-Time Part-Time Basis12121Part-Time BasisPart-Time Part-Time Basis12121Part-Time Part-Time BasisPart-Time Part-Time Basis12121Part-Time Part-Time BasisPart-Time Part-Time Part-Time Part-Time Part-Time Basis12121Part-Time <br< td=""><td>Assigned to Team on a Full-Time BasisAssigned Full-Time Institution EmployeeAssigned to Team on a Full-Time BasisAssigned to Team on a Full-Time BasisPart-Time Institution EmployeeAssigned to Team on a Full-Time BasisPart-Time Institution EmployeePart-Time Institution EmployeePart-Time Institution EmployeePart-Time Institution EmployeePart-Time Institution EmployeePart-Time InstitutionPart-Time<br< td=""></br<></td></br<>	Assigned to Team on a Full-Time BasisAssigned Full-Time Institution EmployeeAssigned to Team on a Full-Time BasisAssigned to Team on a Full-Time BasisPart-Time Institution EmployeeAssigned to Team on a Full-Time BasisPart-Time Institution EmployeePart-Time Institution EmployeePart-Time Institution EmployeePart-Time Institution EmployeePart-Time Institution EmployeePart-Time InstitutionPart-Time <br< td=""></br<>	

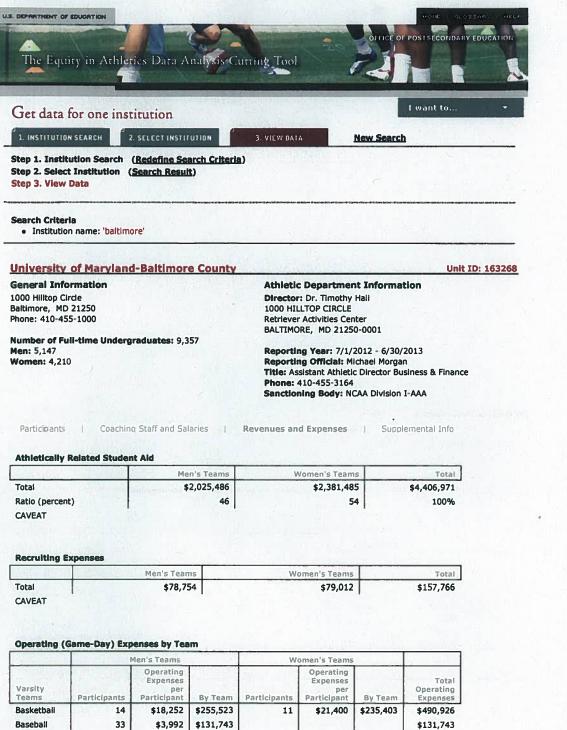
Assistant Coaches - Women's Teams

		Male Assis	tant Coaches			Female Assi	stant Coaches		
Varsity Teams	Assigned to Team on a Full-Time Basis	Assigned to Team on a Part-Time Basis	Full-Time Institution Employee	Part-Time Institution Employee or Volunteer	Assigned to Team on a Fuil-Time Basis	Assigned to Team on a Part-Time Basis	Fuil-Time Institution Employee	Part-Time Institution Employee or Volunteer	Total Assistant Coaches
Basketball		1. A	1-44-5-3.C	A CONTRACTOR OF	3		3		3

Ail Track Combined		6	1	5		1		1	7
Lacrosse	1		1		1		1		2
Soccer	1	2	1	2			- 11.5	- 30 - 10	3
Softball				N N	1	1	1	1	2
Swimming and Diving		3	. 1	2		2		2	5
Tennis	1		1						1
Volleyball		1	35	1	1		1		2
Coaching Position Totais	3	12	5	10	6	4	6	4	25
CAVEAT			<u> </u>	1 A A			W 10- 12		

Assistant Coaches' Salaries

	Men's Teams	Women's Teams
Average Annual Institutional Salary per Assistant Coach	\$21,019	\$21,635
Number of Assistant Coaches Included in Average	17	20
Average Annual Institutional Salary per FTE	\$34,031	\$39,516
Number of FTEs Included in Average	10.50	10.95
CAVEAT		



14	\$18,252	\$255,523	11	\$21,400	\$235,403	\$490,926
33	\$3,992	\$131,743	1			\$131,743
102	\$1,328	\$135,503	86	\$1,357	\$116,674	\$252,177
42	\$3,976	\$166,985	26	\$3,285	\$85,399	\$252,384
25	\$3,585	\$89,615	22	\$5,022	\$110,486	\$200,101
			17	\$6,363	\$108,167	\$108,167
31	\$1,549	\$48,018	26	\$2,112	\$54,912	\$102,930
11	\$2,846	\$31,302	7	\$4,845	\$33,912	\$65,214
10.00		Ver model i	15	\$7,135	\$107,026	\$107,026
258		\$858,689	210		\$851,979	\$1,710,668
	33 102 42 25 31 11	33 \$3,992 102 \$1,328 42 \$3,976 25 \$3,585 31 \$1,549 11 \$2,846	33 \$3,992 \$131,743 102 \$1,328 \$135,503 42 \$3,976 \$166,985 25 \$3,585 \$89,615 31 \$1,549 \$48,018 11 \$2,846 \$31,302	33 \$3,992 \$131,743 102 \$1,328 \$135,503 86 42 \$3,976 \$166,985 26 25 \$3,585 \$89,615 22 17 17 17 31 \$1,549 \$48,018 26 11 \$2,846 \$31,302 7 15 15 15	33 \$3,992 \$131,743 102 \$1,328 \$135,503 86 \$1,357 42 \$3,976 \$166,985 26 \$3,285 25 \$3,585 \$89,615 22 \$5,022 31 \$1,549 \$48,018 26 \$2,112 11 \$2,846 \$31,302 7 \$4,845 15 \$7,135 \$5,135 \$5,135	33 \$3,992 \$131,743 102 \$1,328 \$135,503 86 \$1,357 \$116,674 42 \$3,976 \$166,985 26 \$3,285 \$85,399 25 \$3,585 \$89,615 22 \$5,022 \$110,486 31 \$1,549 \$48,018 26 \$2,112 \$54,912 11 \$2,846 \$31,302 7 \$4,845 \$33,912 15 \$7,135 \$107,026 \$107,026 \$107,026

http://ope.ed.gov/athletics/InstDetails.aspx?756e697469643d31363332363826796561723d32303132...3303361333233363613332333323034313464267264743d312f33312f323031342031303a32363a323320414d Page 1 of 2

Varsity Teams	Men's Teams	Women's Teams	Total
Basketball	\$1,181,852	\$1,001,219	\$2,183,071
Total Expenses of all Sports, Except Football and Basketball, Combined	\$3,247,584	\$3,548,252	\$6,795,836
Total Expenses Men's and Women's Teams	\$4,429,436	\$4,549,471	\$8,978,907
Not Allocated by Gender/Sport	1 C 1		\$4,264,385
Grand Total Expenses			\$13,243,292
CAVEAT			

Total Revenues by Team

Varsity Teams	Men's Teams	Women's Teams	Total
Basketball	\$1,181,852	\$1,001,219	\$2,183,071
Total Revenues of all Sports, Except Football and Basketball, Combined	\$3,247,584	\$3,548,252	\$6,795,836
Total Revenues Men's and Women's Teams	\$4,429,436	\$4,549,471	\$8,978,907
Not Allocated by Gender/Sport			\$4,264,385
Grand Total for all Teams (Includes by team and not allocated by gender/sport)	19-12		\$13,243,292
CAVEAT			

Revenues and Expenses Summary

		Men's Teams	Women's Teams	Total
1	Total of Head Coaches' Salaries	\$487,991	\$442,752	\$930,743
2	Total of Assistant Coaches' Salaries	\$357,323	\$432,700	\$790,023
3	Total Salaries (Lines 1+2)	\$845,314	\$875,452	\$1,720,766
4	Athletically Related Student Aid	\$2,025,486	\$2,381,485	\$4,406,971
5	Recruiting Expenses	\$78,754	\$79,012	\$157,766
5	Operating (Game-Day) Expenses	\$858,689	\$851,979	\$1,710,668
7	Summary of Subset Expenses (Lines 3+4+5+6)	\$3,808,243	\$4,187,928	\$7,996,171
3	Total Expenses for Teams	\$4,429,436	\$4,549,471	\$8,978,907
•	Total Expenses for Teams Minus Subset Expenses (Line 8 – Line 7)	\$621,193	\$361,543	\$982,736
10	Not Allocated Expenses	11 1 1 1 1		\$4,264,385
11	Grand Total Expenses (Lines 8+10)	. 8.		\$13,243,292
12	Total Revenues for Teams	\$4,429,436	\$4,549,471	\$8,978,907
13	Not Allocated Revenues			\$4,264,385
14	Grand Total Revenues (Lines 12+13)			\$13,243,292
15	Total Revenues for Teams minus Total Expenses for Teams (Line 12-Line 8)	\$0	\$0	\$0
16	Grand Total Revenues Minus Grand Total Expenses (Line 14- Line 11)	1.500		\$0

OPE Home | Information for Students | Planning for College | Policy | Student Ald Professionals | Equity in Athletics Disclosure Act Home | OPE Program Data

http://ope.ed.gov/athletics/InstDetails.aspx?756e697469643d31363332363826796561723d32303132...33033613332333633613332333323034313464267264743d312f323312f323031342031303a32363a3230414d