

Summary of Item for Action, Information, or Discussion

TOPIC: Closing the Achievement Gap/Student Success Matrix Update

COMMITTEE: Education Policy and Student Life

DATE OF MEETING: Tuesday, November 15, 2016

SUMMARY: As reported on previously to the Committee, use of the Student Success Matrix (SSMx) is part of a larger focus on data and analytics under Academic E&E (E&E 2.0).

In spring 2016, the Kirwan Center for Academic Innovation engaged USM institutional teams in using the SSMx to inventory, categorize, and explore the returns on investment for student success interventions related to Closing the Achievement Gap (CAG). This presentation will provide an update on progress to date and discuss how the SSMx is influencing the content of system-wide CAG reporting. Use of the SSMx will provide more consistent and detailed data regarding CAG interventions within and across USM institutions. It is our hope that the use of this tool will help shift the function of CAG reporting from primarily compliance to serving as a mechanism for continuous improvement.

ALTERNATIVE(S): This is an information item.

FISCAL IMPACT: This is an information item.

CHANCELLOR'S RECOMMENDATION: This is an information item.

COMMITTEE ACTION: Information Only	DATE: November 15, 2016		
BOARD ACTION:		DATE:	
SUBMITTED BY: Joann A. Boughman	301-445-1992	jboughman@usmd.edu	



How Reporting Can Drive Reflection, Conversation and Action

Nancy O'Neill Kirwan Center for Academic Innovation November 15, 12016

Overview

- E&E 2.0 focused on how improved access to and analysis of data from academic and student services can inform student success initiatives.
- Last spring, USM institutions began using a researchbased tool, the Student Success Matrix (SSMx), to inventory, categorize, and explore the returns on investment for student success interventions.
- Meanwhile, examined the Closing the Achievement Gap report in order for it to function less as a compliance mechanism and more as a continuous improvement mechanism.

SSMx

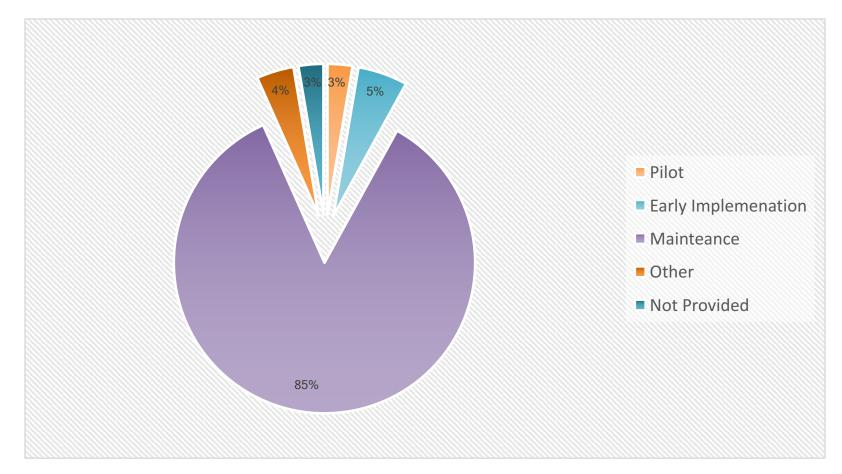
SSMx		ACADEMIC LIFECYCLE						
		Connection	Entry	Progress	Completion			
	Learner Characteristics							
S	Learner Behaviors							
PREDICTORS	Fit/Learner Perceptions of Belonging							
	Other Learner Supports							
	Course/Program Characteristics							
	Instructor Behaviors/ Characteristics							

SSMx

	91 Total Interventions	88 Draft Incomplete	0 Reviewable Not verified	3 Completed Not verified	0 Verified by Admin			
Predictor Categories			Drafts	Cor	nnection	Entry	Progress	Completion
LEARNER CHARACTERISTICS 50 Interventions			49		15	41	27	10
LEARNER BEHAVIORS 30 Interventions			29		5	23	15	6
FIT/LEARNER PERCEPTIONS OF BELONGING 71 Interventions			69		12	60	49	20
OTHER LEARNER SUPPORTS 25 Interventions			25		3	20	21	14
COURSE/PROGRAM CHARACTERISTICS 12 Interventions			10		2	11	6	1
INSTRUCTOR BEHAVIOR/CHARACTERISTICS 4 Interventions			4		0	4	4	2
UNCATEGORIZED 2 Interventions			2		0	0	0	0

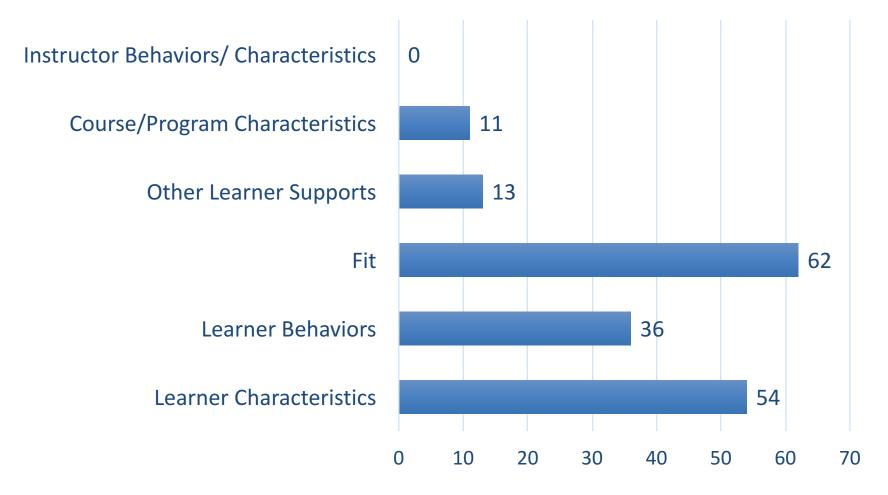
- Institutions entered interventions previously included in Closing the Achievement Gap (CAG) reports.
- Common definitions for matrix elements allows for "apples to apples" sharing, reporting.
- Gathering the same information for each intervention within an institution as well as across institutions, including elements associated with ROI.

 75 CAG interventions verified; rough count suggests 56,000 students impacted*

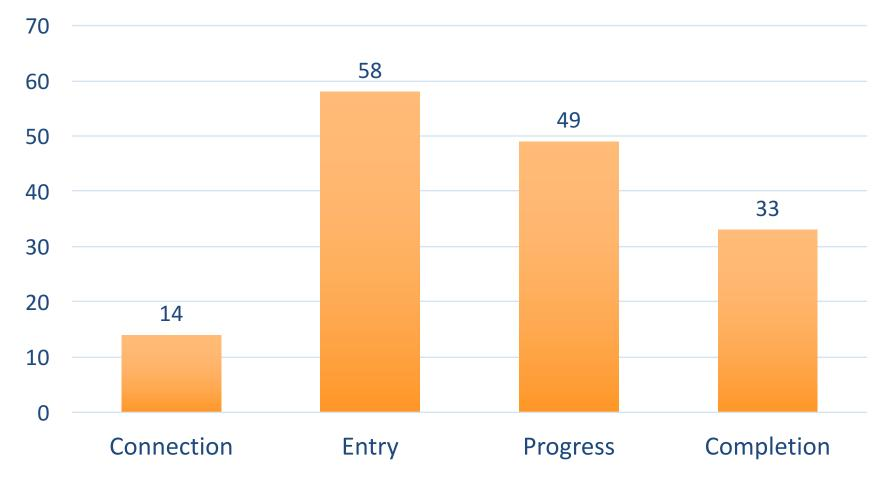


* Some may be duplicated; not all entries provided information about # of students impacted.

PREDICTOR CATEGORIES



CYCLE PHASES



Early findings, based on our May 2016 convening:

- Baseline information about participation and impact not gathered consistently across interventions/ institutions.
- Unintentional duplication of efforts ("intervention overload" for students).
- Priority areas for interventions may not match up with CAG goals/student success goals.

Institutional Feedback

- "Inputting the information about each program helped us think more deeply about the purposes, activities, and objectives of each program. SSMx is helping us view our programming in a broader, more systematic sense."
- "The SSMx process is clearly set up to allow us to evaluate the efficacy of specific interventions."

CAG Reporting Next Steps

- Drafted new reporting guidelines that align with SSMx framework.
- Comparable information will be forwarded about each intervention at each institution.
- Opportunity for richer detail about interventions, how institutions are measuring effectiveness, and whether interventions are having the desired impact.

CAG Horizon Issues

- Merging insights from predictive analytics (from a variety of platforms) with insights about interventions drawn from the SSMx.
- Building capacity to examine relationships and interactions among programming, activities, interventions, on the one hand, and student retention, progression, achievement, and completion, on the other.

Questions? Thoughts?