### USM Fall 2023 Enrollment Update & FY 2024 Estimated Full-Time Equivalent (FTE)

#### Board of Regents Finance Committee October 25<sup>th</sup>, 2023

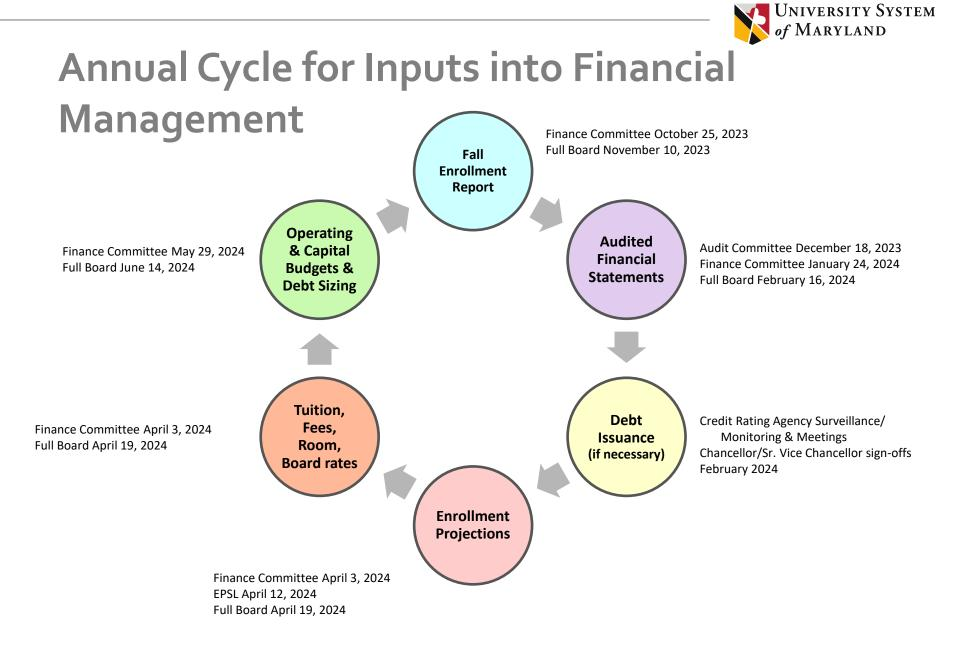


Office of Institutional Research, Data & Analytics Administration and Finance



## **Purpose of the Report**

- Policy on Enrollment III 4.10
- Attainment per campus enrollment plans
- Full-Time Equivalent (FTE) provides a fiscal outlook





#### **USM Enrollment Update Overview**

Fall 2023 USM enrollment is up +1.3% or 2,179 students compared to Fall 2022. This headcount increase is the first in five years.

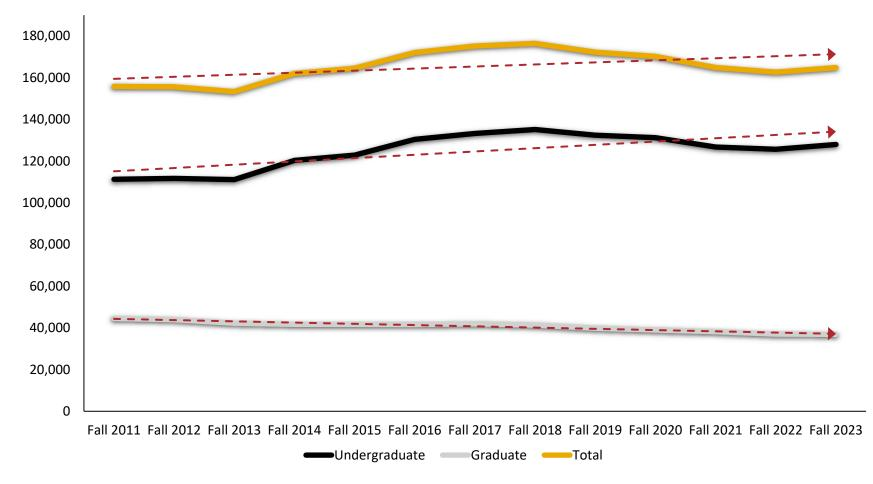
Credit hour Full-Time Equivalent (FTE) Estimate is higher +2,182 The FTE estimate is within 600 FTE of the updated budget submission.

First-time students increased for the third consecutive year. Over 15,000 new first-time students is the most in USM history.

Combined enrollment at USM HBCU grew +5.1%

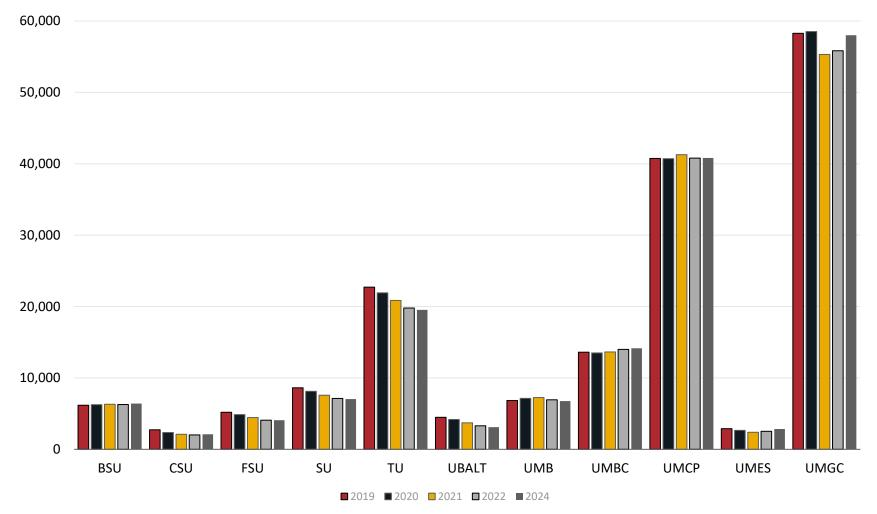


### USM Enrollment Trajectory (Fall 2011-2023)

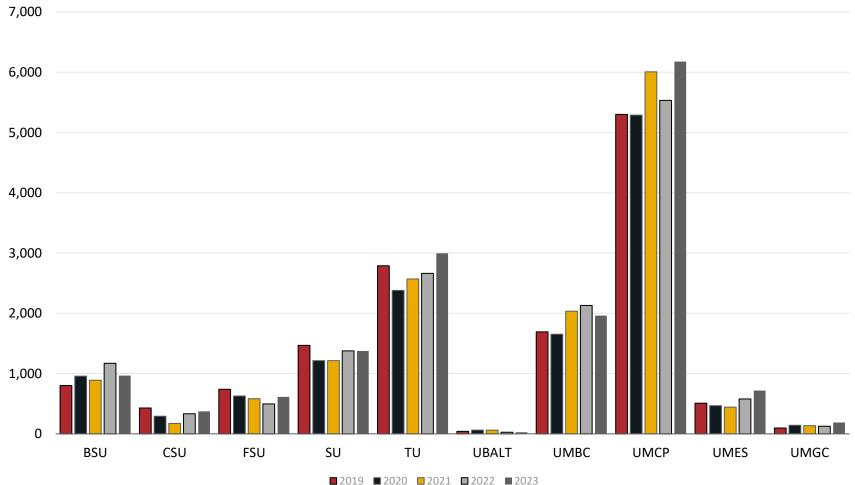




### Enrollment Changes Fall 2019-Fall 2023

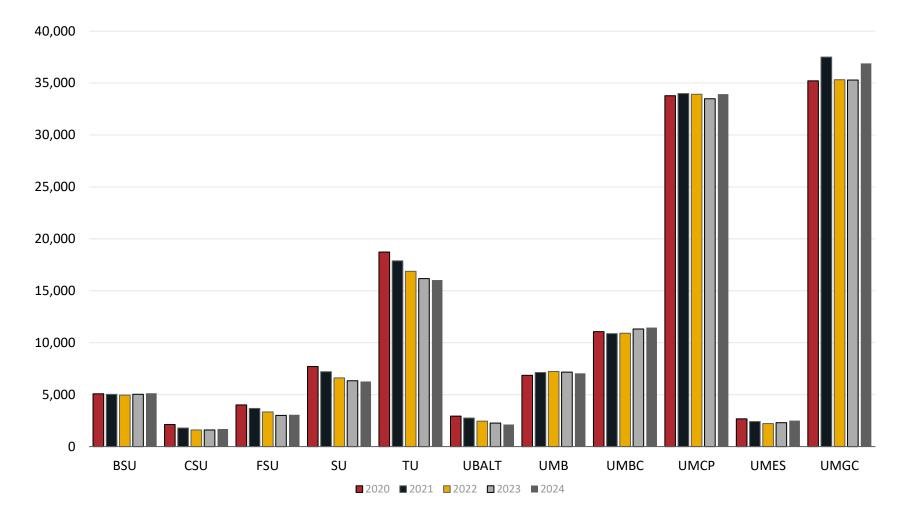


#### First-Time, Full-Time New Undergraduates by Institution **Four-year Comparison**



🔨 University System of MARYLAND

#### Fiscal Year Credit Hour Full-Time Equivalent by Institution FY 2020 – FY 2023 Actual & FY 2024 Estimate



🔨 University System

of MARYLAND



# FY 2024 Summary

Optimistic:

- Similar enrollment to Fall 2021 but more FTE Estimated
- Student pipeline is replenishing with three years of first-time gains at USM
- Two years of first-time new student increases at Maryland community colleges should improve transfer numbers in the future
- 5.1% Enrollment Increase at USM HBCUs

### **Questions?**



Chad Muntz Associate Vice Chancellor Decision Support Office of Administration and Finance <u>cmuntz@usmd.edu</u>